Globalization, Work and Health

Peter Schnall, MD, MPH University of California at Irvine UCLA SPH

With contributions by Paul Landsbergis, PhD, MPH Marnie Dobson, PhD

UCLA Work and Health Course April 1, 2015

Overview

Part I – The Social Epidemiology of CVD

Part II – The Global Economy and the Changing Nature of Work

Part III – Research and Policy Directions

PART 1:THE SOCIAL EPIDEMIOLOGY OF CVD

Cardiovascular Disease (CVD): A Worldwide Epidemic

- The major cause of morbidity & mortality in the industrialized world
- □ 30% of all deaths worldwide (33% by 2030)
- Trends towards lowered CVD mortality rates in North America & Western Europe but ...
- Still a pandemic, a significant public health problem

Schnall PL et al. Why the Workplace and Cardiovascular Disease. In: Schnall PL, Belkic KL, Landsbergis PA, Baker D, Eds. The Workplace and Cardiovascular Disease. Occupational Medicine: State of the Art Reviews. 2000;15(1).

Increases in CVD epidemic in developing countries

35%

30%

25%

15%

"CVD now causes the most deaths in all developing regions with the exception of sub-Saharan Africa where it leads causes of death in those older than 45 years. Between 1990 and 2001, of all deaths in low- and middle-income countries, deaths from CVD increased from 26% to 28% ..." (Gaziano & Gaziano, 2012) Percentage of total mortality attributable to CHD in 2001 by developing region. (WHO Global Burden of Disease and Risk Factors 2006) EAP – East Asia Pacific ECA – East Europe, Central Asia LAM – Latin America MNA – Middle East, North Africa SA – South Asia SSA – Sub-Saharan Africa

MENA

SAR

SSA

Gaziano, TA., Bitton, A., Anand, S., Abrahams-Gessel, S., Murphy, A. Growing Epidemic of Coronary Heart Disease in Low- and Middle-Income Countries *Curr Probl Cardiol.* 2010 February ; 35(2): 72–115. 5

FAP

FCA

LAM

Gaziano, TA. and Gaziano, JM. Chapter 1: Global Burden of Cardiovascular Disease. In: Bonow RO., Mann DL., Zipes DP., Libby P. Brunwald's Heart Disease: A Texbook of Cardiovascular Medicine. Ninth Edition. Elsevier, Philadelphia PA, 2012.

Rising prevalence of CVD/hypertension in developed countries during past 100-200 years

- Rising rates of CVD & hypertension parallel the transformation of society and work
 - from agricultural & relatively autonomous craft-based work
 - to machine-based (including computer-based) labor, typical of assembly-line & mass production (Taylorism):
 - high workload demands + low control/autonomy ("job strain")
 - Iong work hours

6

CVD in China: An "Epidemiologic Crossroads"

- □ CVD as cause of death = 12.1% (1957); ↑40% (2012)
- Risk factors rapidly increasing
 - Smoking: 54% of men, 7% of women (2012) >350,000,000 smokers
 - Overweight: 33% of adults
 - Type II diabetes: prevalence 7 3 times (1980-1994)
 - □ From 6% in 2002 to nearly 10% in 2007
- □ Hypertension prevalence increasing
 - Age >15: 5.1% (1959), 13.6% (1991)



- 153 million adults (20.5%, 2010), > in urban (25%) than rural (16%)
- 2.3 million CVD deaths due to HTN in 2005

Liu L. Biochemistry and Cell Biology 2007;85:157-163; Greenberg H et al, *Health Affairs* DOI 10.1377/hlthaff.W5.3, 2005; Tao S et al. Chin Med J (Engl). 1995 Jul;108(7):483-9;; Ma WJ et al. Am J Hypertens. 2012 May;25(5):590-6; He J et al. Lancet. 2009 Nov 21;374(9703):1765-72.. And Bulletin of the WHO Oct 2010

Chronic Diseases & CVD Risk Factors Increasing in Developed and Developing Countries



The social nature of CVD risk factors

<u>Widespread</u> exposure to standard risk factors is recent (occurring in the past 100-200 years)

- Smoking <u>Smoking</u> ->> mass production of cigarettes begins end 19th century
- \Box <u>Elevated Cholesterol</u> \uparrow ->> diets rich in meat & dairy
- □ Obesity ↑ ->> with sedentary labor and dietary changes
- Diabetes <u>Diabetes</u> ->> with obesity
- \square <u>Hypertension</u> \uparrow ->> with modern work & communities

American Kidney Foundation announces hypertension is a disease of industrial society 2012

- "… studies [suggest this is due to] to lifestyle changes related to industrialization and urbanization."
- "…increased income…leads to…transition from traditional rural diets (high in fiber) to a diet rich in salt, saturated fat and poor-quality carbohydrates such as…in fast food."
- "Urbanization....accompanied by reduced physical activity due to sedentary, desk-job, occupations that contribute to increased hypertension risk."

Global epidemics are not natural

- CVD, stroke, obesity, diabetes are global epidemics ...but not the natural results of aging
- □ Products of industrialization, urbanization, chronic stress
- Medical model inadequate to explain or contain these epidemics
- These illnesses are Not caused by genes or individual behaviors, but have <u>social causes</u>:
 - social class differences
 - economic inequalities
 - unhealthy working & living conditions

Macro Model of Globalization, Changing Nature of Work and Political Systems Health



Adapted from: Landsbergis P, et al. Occupational Health Psychology (pp. 1086-1130). In Anna D (ed.) The Occupational Environment (3rd ed.). American Industrial Hygiene Association, 2011., NIOSH Work Organization Model 2002

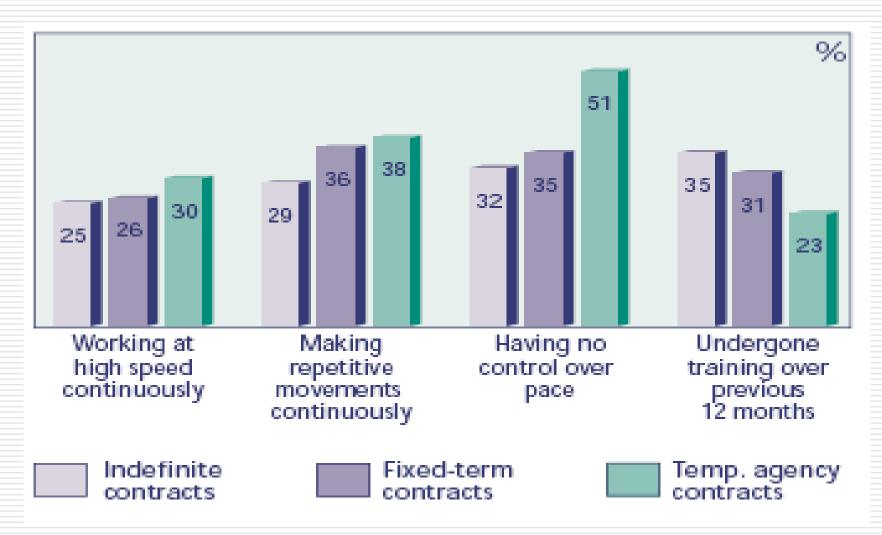
Precarious Employment: a new form of highly stressful work

- Crucial adjunct to Taylorism
- Precarious workers:
 - More exposed to high demand/low control
 - Have limited decision latitude
- Apparent task control vanishes when overriding economic pressures force workers to work harder & longer
- Their desperation undermines permanent workers' resistance to work intensification

Quinlan M, Mayhew C, Bohle P. The global expansion of precarious employment, work disorganization, and consequences for occupational health: a review of recent research. International Journal of Health Services 2001;31(2):335-414.

Precarious work means more job stress

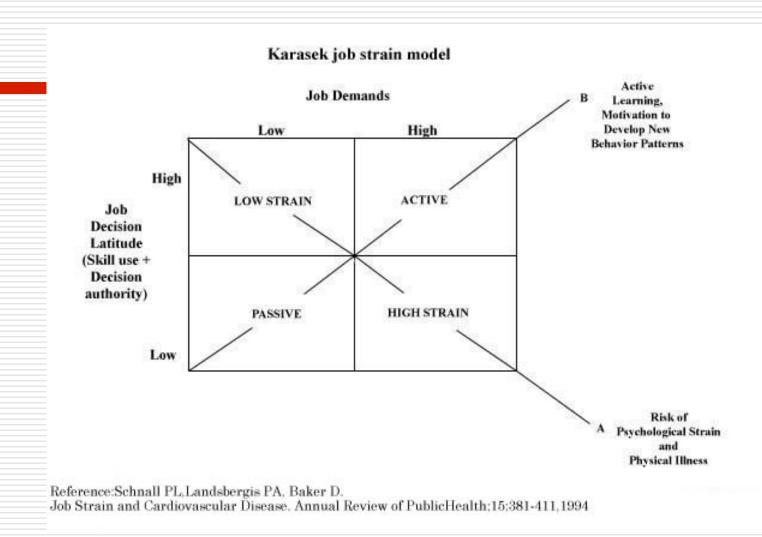
European Union surveys (2000)



Paoli P, Merllié D. Third European Survey on Working Conditions. European Foundation for the Improvement of Living and Working Conditions, Dublin, Ireland, 2001.

Hypertension: A case study of a social epidemiological approach

- Leading cause of CVD worldwide
 - 54% of stroke and 47% of IHD
- Prevalence in 2000: 1 billion adults (26%)
- Projected prevalence by 2025: 1.56 billion adults (29%)
- Identified risk factors (obesity, sodium, alcohol, genetics, age):
 - These risk factors explain only a small part of the risk
 - some may be social/work-related.



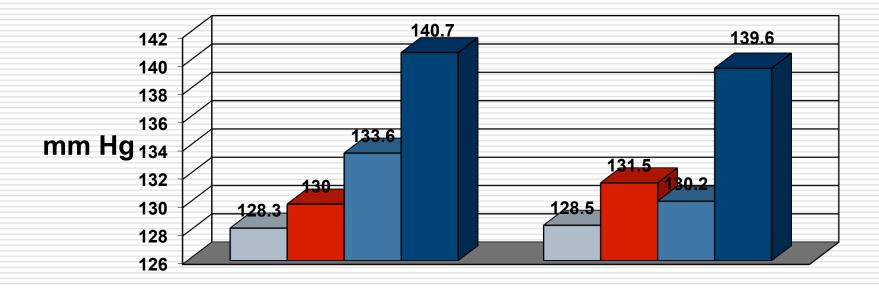
Typical occupations found in four quadrants of Karasek's job strain model (1969-1977 data)

Psychological Job Demands

		Low	High
Job Decision Latitude	High	Forester Repairman Dentist Low Strain	Banker Physician HS teacher Active
	Low	Janitor Watchman Billing Clerk Passive	Assembler Waiter Nurse aide High Strain

Chronic job strain strongly associated with work systolic ambulatory BP (n=195 men)

Strain-T1: no no ves yes no yes yes no Strain-T2: no yes yes yes no no no yes



Time 1 (p=.0017) Time 2 (p=.0015) controlling for age, education, body mass index, race, smoking, alcohol use, work site Job strain and Ambulatory BP: A meta-analysis (2013 AJPH)

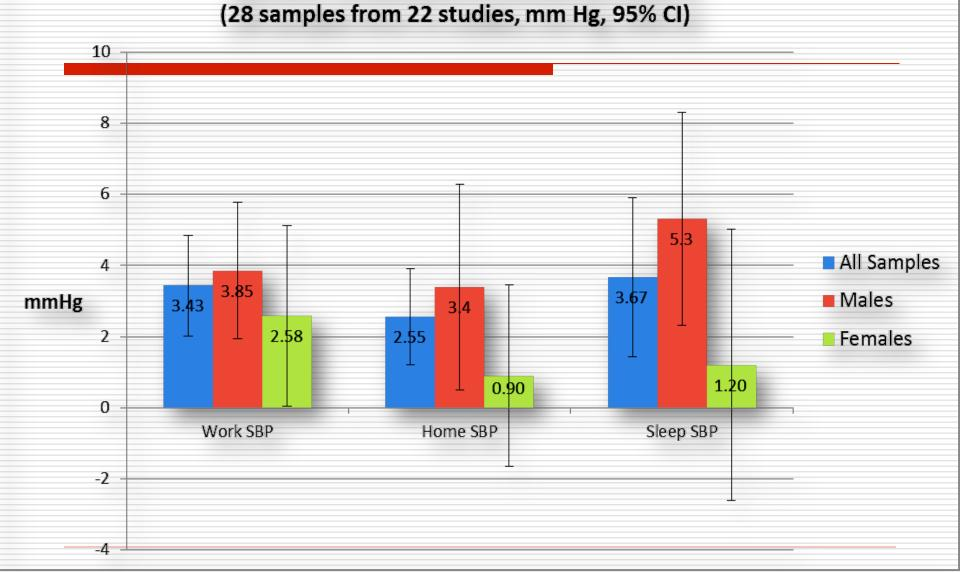
- 34 studies considered
- Excluded (12):
 - 5: data unavailable (all x-sectional)
 - 3 Iongitudinal ABP change studies variable time periods
 - 3 cumulative exposure studies
 - 1 case-control study
- Included: <u>22 cross-sectional studies</u>

(28 samples) of single exposure to job strain

Studies by Theorell, Clays, Melamed, Schnall, etc.

Landsbergis PA, Dobson M, Koutsouras G, Schnall P. Job strain and ambulatory blood pressure: a 19 meta-analysis and systematic review. American Journal of Public Health 2013;103(3):e61-e71.

Job strain & systolic ambulatory blood pressure



Landsbergis PA, Dobson M, Koutsouras G, Schnall P. Job strain and ambulatory blood pressure: a meta-analysis and systematic review. American Journal of Public Health 2013;103(3):e61-e71.

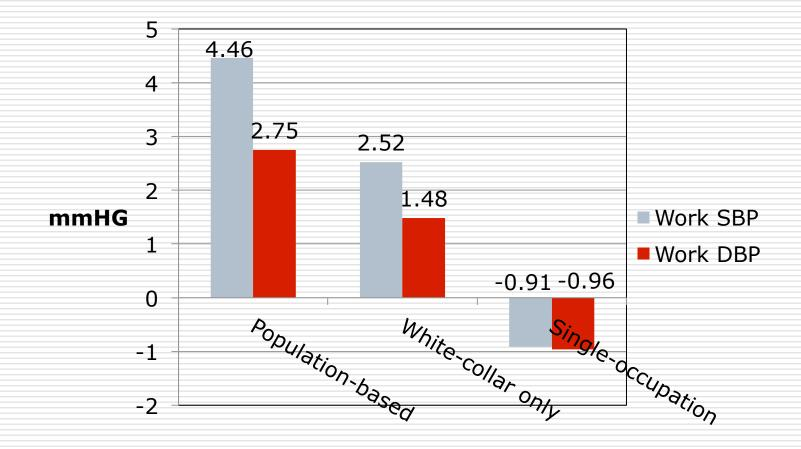
Job strain & diastolic ambulatory blood pressure

(28 samples from 22 studies, mm Hg, 95% CI)



Landsbergis PA, Dobson M, Koutsouras G, Schnall P. Job strain and ambulatory blood pressure: a meta-analysis and systematic review. American Journal of Public Health 2013;103(3):e61-e71.

Stronger association in population-based studies



Landsbergis PA, Dobson M, Koutsouras G, Schnall P. Job strain and ambulatory blood pressure: a 22 meta-analysis and systematic review. American Journal of Public Health 2013;103(3):e61-e71.

TABLE 2 Relationship of blood pressure to left ventricular mass index

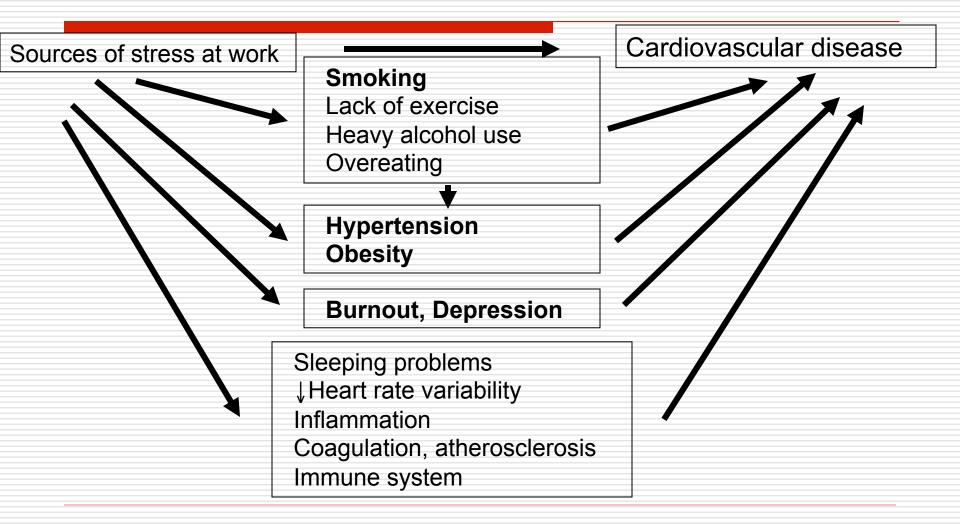
		Correlation coefficient with:			
	n	Systolic pressure	Diastolic pressure		
Physician-measured	100	.24^	.20 ^A		
Automatic recorder		p	< .05		
Clinic	98	.33°	.37 ^c		
Work	60	.50° ′	.39 ^c		
Home	99	.31 ^B	.21^		
Sleep	67	.10	.24 ^A		
Miscellaneous	74	.29^	.30 ^B		
Total	100	.38 ^c	.31 ^B		

Statistical comparisons: $^{A}p < .05$; $^{B}p < .01$; $^{C}p < .001$. 23 Devereux et al. Circulation 1983;68:470-6 R^{2 - coefficient of determination}

Identified work-related risk factors for hypertension

- Job strain
 - -> evidence excellent
- Threat avoidant vigilant occupations (e.g., bus drivers)
 - –> evidence excellent
 - 50% with hypertension by age 50
- - -> evidence good to excellent
- Long work hours
 - --> some evidence
- Possible role for: social support, job insecurity, emotional labor, shiftwork, lack of sleep, heavy metals, noise

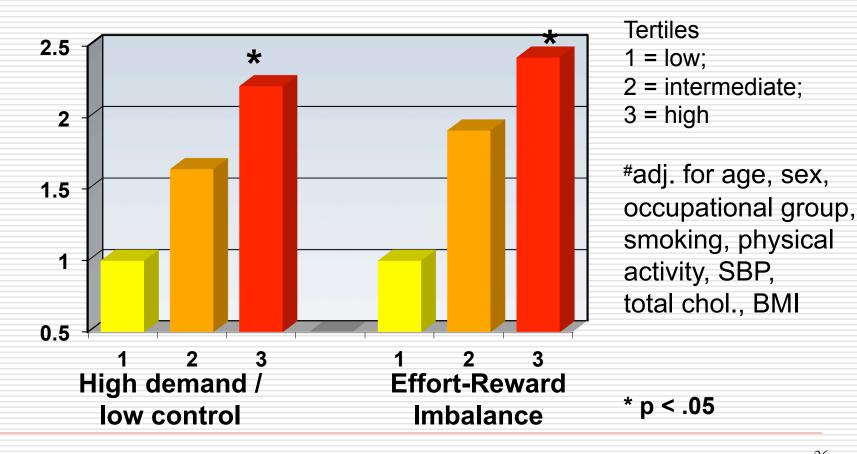
Job stressors & cardiovascular disease: Potential pathways



Belkić K, Landsbergis P, Schnall P, Baker D. Scand J Work Environment and Health 2004;30(2):85-128. Siegrist J, Rodel A. Scand J Work Environment and Health 2006;32(6):473-481.

Cardiovascular mortality associated with job strain and ERI

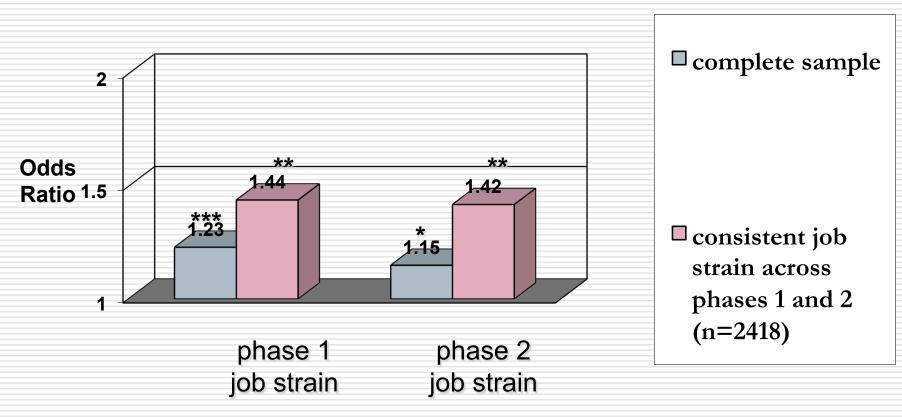
Nmax=812 (73 deaths); mean follow-up 25.6 years



Kivimäki et al. (2002), BMJ, 325: 857

Chronic job strain: >CHD risk than single exposure

10.8-yr risk incident CHD (288 events) following assessment at phases 1 & 2 (3 yrs later) per 1 s.d. increase in job strain, 7,253 British civil servants

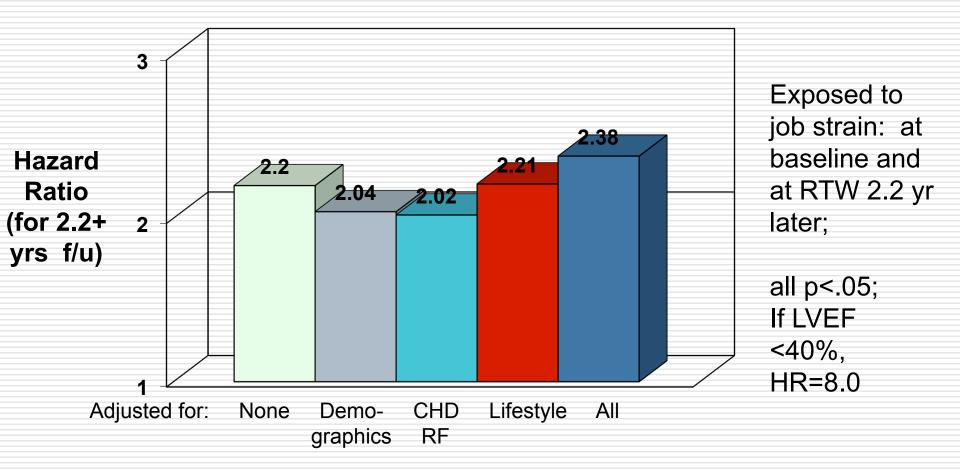


Controlling for age, sex, employment grade ***p<.001; **p<.01; *p<.05

Kivimaki M, Head J, Ferrie J, Brunner E, Marmot M, Vahtera J, et al. Why Is evidence on job strain and coronary heart disease mixed? Psychosomatic Medicine 2006;68:398-401.

RTW to job strain predicts a 2nd heart attack

(Employed non-fatal AMI, 30 Quebec hospitals, age 35-59, 866 men, 106 women; 5.9 yr mean f/u (1996-2005): 206 cases fatal CHD, nonfatal AMI, unstable angina)



Aboa-Éboulé C, Brisson C, Maunsell E, et al. JAMA 2007;298:1652-60.

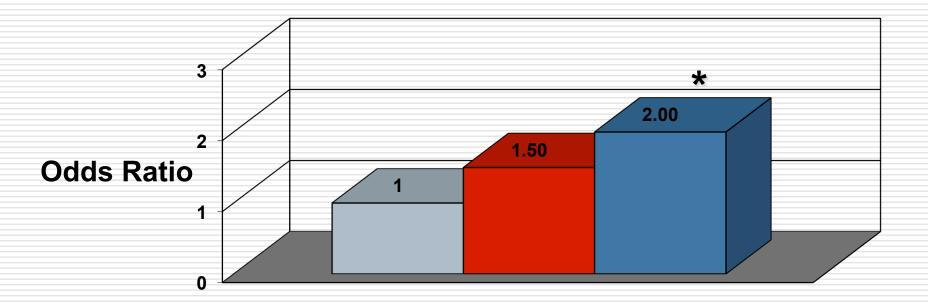
Population attributable risk % for CVD due to Job Strain (one time exposure)

Study population	Study <u>Years</u>	<u>Outcome</u>	% Job Straiı <u>Exposure</u>	า <u>RR</u>	<u>PAR%</u>
U.S. men - HES	1960-2	MI	21.8	2.48	24.4
U.S. men - HANES	1971-5	МІ	23.2	3.28	34.6
Swedish men	1976-86	CVD	20	1.9	15.3
European men					
and women	1996	CVD	30	1.5-2.0	13-23
			<u>%exposed</u>		
Swedish men	1977-90	CVD	75 ¹	1.72	35
Danish men	1991	CVD	6 ²	2	6
Danish women	1991	CVD	16 ²	2	14

¹ exposed to medium and low work control ² exposed to monotonous high-paced work

Downsizing increases CVD death rates

(22,430 Finnish municipal workers, age 19-62, in 4 cities, 7.5 yr follow-up)



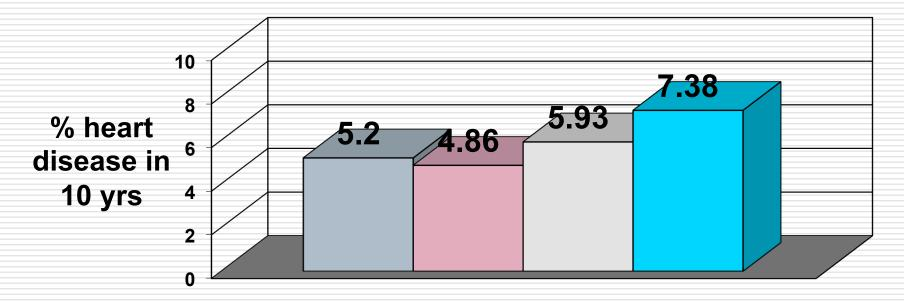
Personnel decrease in each occup. group in each city: <8% (ref) 8-18% >18%

Adjusted for age, sex, SES, type of employment; *p<.05; p(trend) =0.043

Vahtera J, Kivimaki M, Pentti J, Linna A, Virtanen M, Virtanen P, Ferrie JE. BMJ 2004; 328:555.

Long work hours increase heart disease risk

(6,014 British govt workers, men & women, age 39-61, followed 11 yrs, 369 cases)




Overtime/day: None 1 hr 2 hr 3-4 hrs

Similar pattern if control for age, gender, marital status, job status, diabetes, blood pressure, cholesterol, smoking, alcohol use, fruit and vegetable consumption, exercise, body mass index, sleeping hours

Virtanen M, Ferrie JE, Singh-Manoux A, Shipley MJ, Vahtera J, Marmot MG, Kivimaki M. Overtime work and incident coronary heart disease: the Whitehall II prospective cohort study. European Heart Journal 2010;31(14): 1737-44.

PART II. GLOBALIZATION AND THE CHANGING NATURE OF WORK



A Good Society

Society has basic responsibilities to its citizens. A "good society" must ensure:

- good working conditions (healthy work)
- certain basic standards of living
- health care
- collective representation
- controls on income inequality
- social and racial justice
- good schools, housing and support for children and families
- a healthy physical environment.

Social justice generally refers to the idea of creating a society or institution that is based on the principles of <u>equality</u> and solidarity, that understands and values <u>human rights</u>, and that recognizes the dignity of every human being. St. Thomas Aquinas, philosopher John Rawls

What is Globalization?

Globalization is a widely-used term that can be defined in a number of different ways. When used in an **economic** context, it refers to the reduction and removal of barriers between national borders in order to facilitate the flow of goods, capital, services and labor... although considerable barriers remain to the flow of labor.

Increasing inter-connectedness!!

Globalization is not a new phenomenon. It began before the distinct emergence of capitalism in the 16th or 17th century. But it has accelerated since end of 2nd World War

Globalization and Health

Globalization impacts people's health in 3 interdependent ways:

- 1) Creates wealth and raises standard of living for some thereby improving health for those with rising living standards (*offset, in part, by exposure to new risk factors*)
- Increases social inequality, creates disparities in resources between communities & groups, between developing & developed countries.
- 3) For some groups poverty is increased due to disruption of previous economic systems and food supplies.
- 4) Impacts (transforms) community & work environments
 - a) promotes toxic physical environments
 - b) creates slums
 - c) contributes to unhealthy work environments (chemical toxins, unsafe working conditions, psychosocial work stress)

The global economy: neo-liberal policies

Liberalization

Reduce trade barriers, eliminate subsidies

Privatization

- Sale of state-owned industries
- Services: health, education, welfare: from govt \rightarrow private sector

□ De-regulation

- Reduce state control/barriers to mobility of capital, goods, services
- Reduce state control over labor market (social protections):
 - Minimum wage, overtime, job safety & health, job security

□ Reduce social welfare transfer payments to population

Social security, pensions, health insurance, unemployment insurance, progressive taxation

Benach J, Muntaner C, Santana V (coords). Employment, work, and health inequalities: A worldwide perspective. Geneya: World Health Organization (forthcoming).

Johnson, JV. The Growing Imbalance. In Schnall PL, et. al. (eds) Unhealthy Work. Amityville, NY: Baywood 2009

Impact of "Neo-liberalism"

Regarding economic development lots of evidence it is not a success

- Growth in Latin Amercia fell under neoliberalism in the 1980's (and elsewhere)
- Real wages decreased in the top 13 countries of the OECD since 1970

Yes, trade increases prosperity but

disproportionate share of wealth is attained by the very rich – increasing social inequality the consequence

Neoliberalism and trade imbalances

- World trade has expanded rapidly over the past 3 decades. Since 1986, it has grown significantly faster than the world gross domestic product (GDP)
- During 1970's trade liberalization with framework of GATT (general agreement on tariffs and trade) modest and mostly in industrialized countries.
- Trade expansion not uniform and the 12 most developed countries accounted for lion's share. Majority of developing countries did not experience significant trade expansion
- Many of the least developed countries (LDCs), includes sub-saharan Africa, experienced a proportional decline in the share of world markets – despite liberalization of trade

Economic globalization

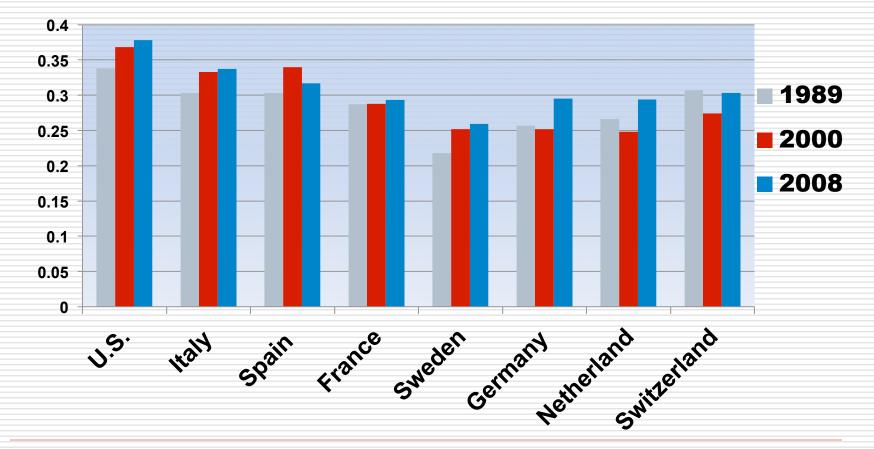
Liberalization **De-regulation**

Privatization Reduce welfare state

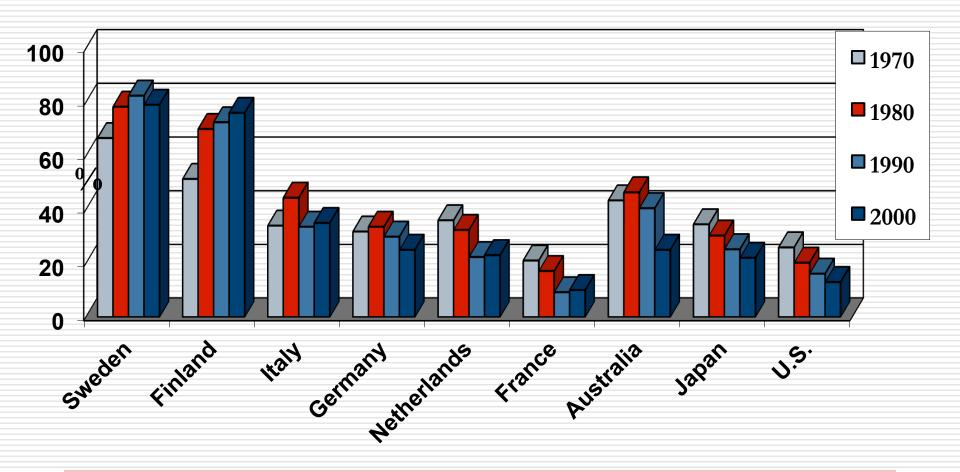
Labor market: Precarious work (social/economic insecurity) Income inequality Weaker unions Weaker public sector Less social protection Geographical flexibility

Organizational practices:

Increase in Income Inequality in Developed Countries (GINI coefficient)

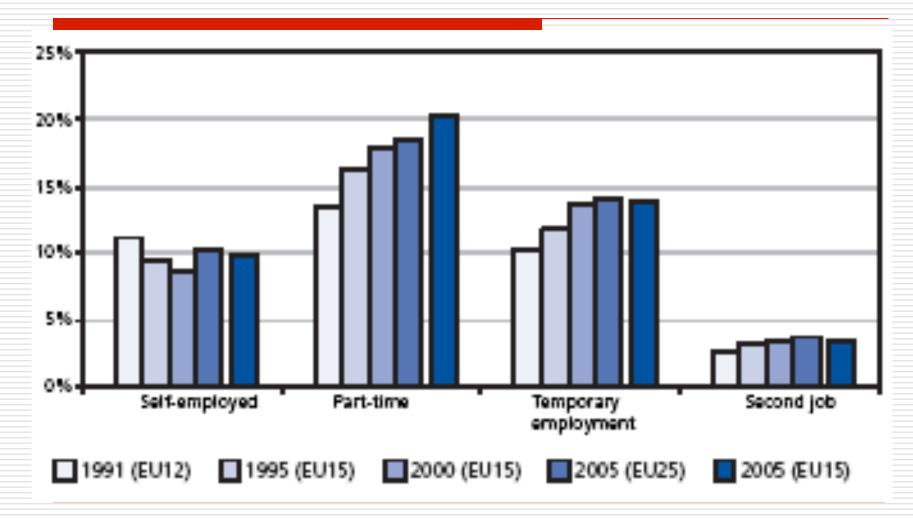


Decline in trade union membership (as % of workforce)



Kwon HY, Pontusson J. *Globalization, union decline and the politics of social spending growth in OECD countries* 1962-2000. Yale University, November 2006.

Increase in precarious/contingent work



Fifteen years of working conditions in the EU: Charting the trends. European Foundation, Dublin, Ireland, 2006. 42

Privatization/reduction of government services

Health care

- Workforce reduction/flexibility, worse working conditions
- Worse quality of care
- Public health & disease prevention: lower priorities

"Caring economy": educ, health, social services

- Women are majority of this work force
- Reduction in paid workforce → Women absorb unmet burden of society by unpaid "invisible labor"

Rosskam E (ed.) Winners or losers? Liberalizing public services. International Labour Office, 2006. 43 Moutsatsos E. Economic globalization and its effects on labor. Johnson JV. The Growing Imbalance. In Schnall P et al (eds) Unhealthy Work. Amityville, NY: Baywood , 2009.

Developing countries

"Race to the bottom" in working conditions to attract overseas capital (ongoing since at least the 1980s)

 corporate-friendly, low regulatory export zones, despite effects on local economy, rural dislocation, social/ environmental sustainability

Cuts in public sector budgets, social protections

Formal economy: downsizing, job insecurity

Growth in (unregulated) informal economy (poorer health)

Benach J, Muntaner C, Santana V (coords). Employment, work, and health inequalities: A worldwide perspective. Geneva: 444 orld Health Organization (forthcoming); The Global Occupational Health Network, World Health Organization, July 2007.

In Chinese factories, lost fingers and low pay



- worker abuse still commonplace in many Chinese factories that supply Western companies
- in the Pearl River Delta region, factory workers lose or break about 40,000 fingers on the job every yr
- child labor
- 16-hour days on fast-moving assembly lines
- paying less than minimum wage

Foxconn – A Case History

- Demographic Changes in China
 - Mass migration of 20 million Chinese farmers each year to urban setting
 - Join working class in low income production centers
 - Production Centers (Export processing zones) manufacture a range of products for export utilizing low paid workers
 - Many factories employ hundreds of thousands of workers

A cry for help at India's call centers



Those working nights answering calls from the U.S. and Europe face:

- musculoskeletal disorders
- sleep disorders
- heart disease
- depression
- family discord

Global epidemics are not natural

- CVD, stroke, obesity, diabetes, even most cancers, are global epidemics...but are not the natural result of aging.
 - Rather these are products of industrialization, urbanization, environmental and behaviors exposures as well as chronic stress
- Medical model explanations are inadequate to explain or contain these epidemics
- These epidemics are not caused (for the most part) by genes or individual behaviors - they involve <u>social causes</u> (e.g. social class differences, economic inequalities, unhealthy working & living conditions).

How does work contribute to epidemics?

- Unhealthy work organization/working conditions include: employment insecurity; precarious employment, long work hours, dangerous work environments, noxious psychosocial working environments. <u>All these factors also contribute to</u> <u>chronic stress at work.</u>
- Exposure to chronic stress at work (& other environments) has cumulative impact & can lead to mental and physical illness.
- Ubiquitous appearance of stress suggests it is a social process with social causes (e.g, stressors in the work environment).
- Focusing on individual responsibility for "stress" removes focus from systemic causes, creating challenges in finding/presenting a "common language" about the causes of stress across stakeholders (e.g. businesses, labor unions and academics).

Post 2008: the worsening global economic crisis

- Stagnant global economy (post 2008)
- Austerity policies
- Increasing inequality
- Changes to labor market and work organization?



Worldwide trends (2012)

□ **7**Income inequality (Gini)

	GDP growth	Unemploy- ment rate	Reducing public debt
85 countries with expansionary fiscal & monetary policies	4.9%	7.3%	Greater success
47 countries with restrictive fiscal & monetary policies	0.8%	11.5%	

how do these policies affect job characteristics & CVD?

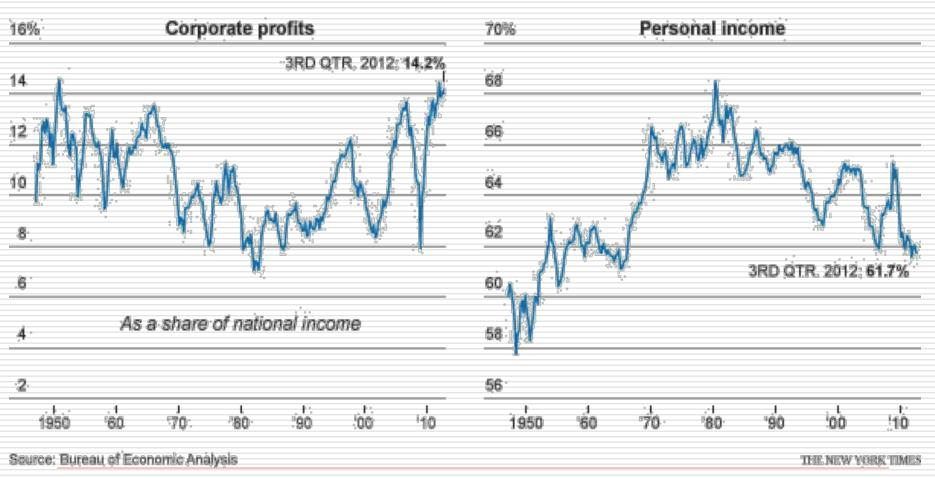
Economic "Recovery" Good for Profits, Bad for Jobs and Income

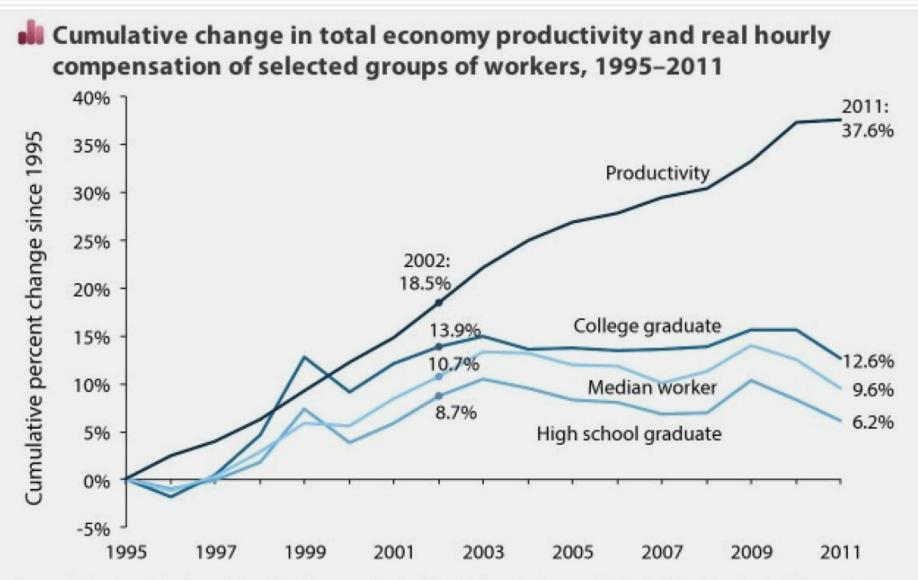
With millions still out of work, companies face little pressure to raise salaries, while productivity gains allow them to increase sales without adding workers.

"So far in this recovery, corporations have captured an unusually high share of the income gains," said Ethan Harris, co-head of global economics at Bank of America Merrill Lynch. "The U.S. corporate sector is in a lot better health than the overall economy. And until we get a full recovery in the labor market, this will persist."

Income Shifting to Businesses

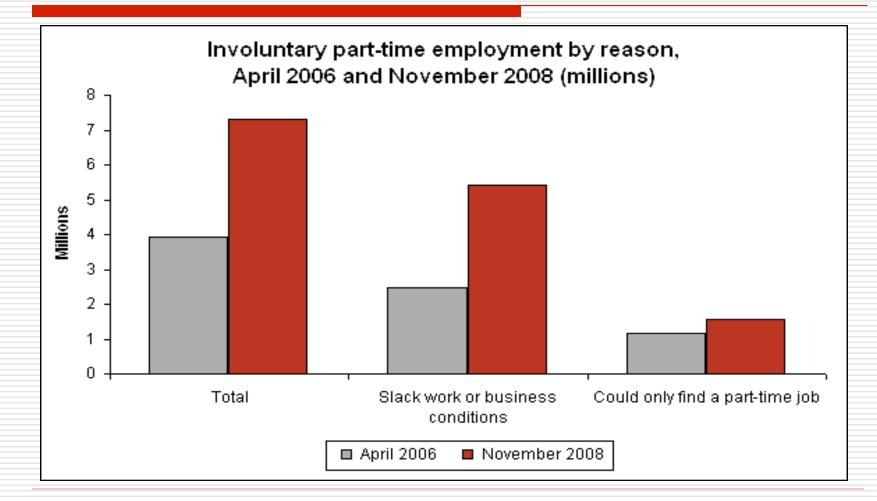
The share of the national income going to corporations is at its highest level since 1950, and the portion going to individuals is near its lowest since 1966. Other parts of national income include proprietors and rental income.





Source: Authors' analysis of unpublished Total Economy Productivity data from the Bureau of Labor Statistics Labor Productivity and Costs program, Bureau of Economic Analysis National Income and Product Accounts data, and Current Population Survey Outgoing Rotation Group microdata

Increase in part-time work (U.S., 2006-8)



These data are from the <u>Current Population Survey</u> and are seasonally adjusted. To learn more, see "Involuntary part-time work on the rise" (<u>PDF</u>), *Issues in Labor Statistics*, summary 08-08, December 2008.

Policies of economic globalization

Trade liberalization **De-regulation**

Privatization Reduce welfare state

Labor market: Precarious work (social/economic insecurity) Income inequality Weaker unions Weaker public sector Less social protection Geographical flexibility Organizational practices: Downsizing, restructuring Irregular, long hours Involvement, flexibility Union avoidance Electronic monitoring Lean production Intensification of labor

Lean work increases stress, MSDs in manufacturing (1999 literature review)

■ Studies of auto manufacturing plants in U.S. & Canada, lean production →

- Increased musculoskeletal Sx
- Intensified work pace & demands, overtime

Modest, temporary increases in job control, skill use



Landsbergis P, Cahill J, Schnall P. 1999. The impact of lean production and related new systems of work organization on worker health. Journal of Occupational Health Psychology 4(2): 108-130.

RECENT HEADLINES: Lean principles have spread to the health care industry

Lean Sigma— Will It Work for Healthcare?

James A. Bahensky, MS, Janet Roe, and Romy Bolton

Journal of Healtbcare Information Management - Vol. 19, No. 1

Going Lean in Health Care

Institute for Healthcare Improvement Cambridge, Massachusetts

Lean thinking for the NHS

Daniel Jones and Alan Mitchell, Lean Enterprise Academy UK

New Public Management (NPM): Lean production principles applied to public sector & to emotional labor

Variety of features in different settings

- Downsizing, restructuring, privatization, contracting out
- More flexible (temporary, contract, part-time) employees
- Focus on customers, "quality"
 - Teams
- Software to increase work pace, volume, monitor productivity
- De-skilled, standardized work, SOPs, partial task fragmentation
- Strict performance goals, hourly output targets, white boards, peer pressure, work intensification
- Value stream maps, time & motion study, continuous workflow
- More formal performance evaluation
- Only 4 studies of NPM & job characteristics & health

2013 update: Lean work increases stress, health risks in manufacturing & other industries

- 20 published studies since 1999: 11 countries, 13 in manufacturing, 4 NPM
- Similar findings as in previous reviews
 - Increased psychological distress
 - Increased or high job demands
 - Low or reduced levels of job autonomy, authority or participation

Studies not being done by people in our field!

Toivanen S, Landsbergis, P. Lean och arbetstagarnas hälsa. I Sederblad P, Abrahamsson L. (red), 60 Lean i arbetslivet. Stockholm: Liber, 2013. Landsbergis P, Toivanen S, Schnall P. Lean production and worker health : a systematic review.

Economic globalization

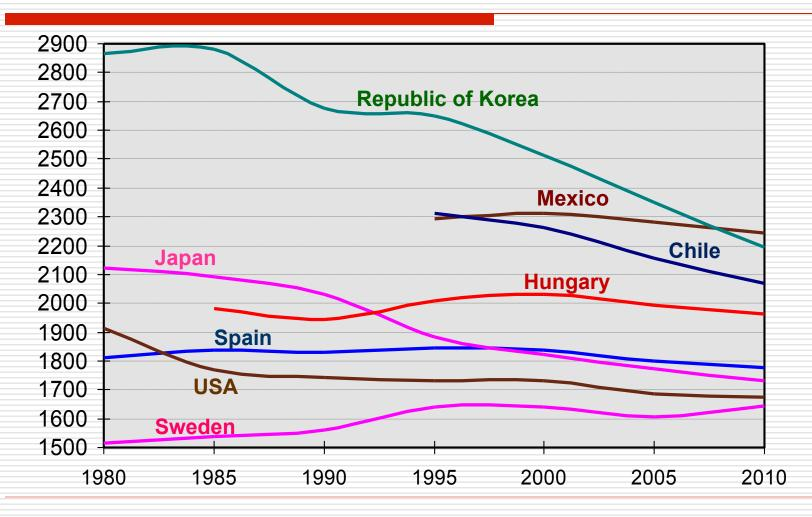
Liberalization De-regulation Privatization Reduce welfare state

Labor market:

Precarious work (social/economic insecurity) Income inequality Weaker unions Weaker public sector Less social protection Geographical flexibility Organizational practices: Downsizing, restructuring Irregular, long hours Involvement, flexibility Lean production Intensification of labor Electronic monitoring Union avoidance

Job characteristics: Job demands ↑ Job control? Work hours ↑ Social support? Job insecurity ↑ Rewards?

HOURS WORKED PER YEAR



Key Indicators of the Labour Market (KILM). Geneva, International Labour Office, 2007.


Precarious Employment: a new form of highly stressful work

- Crucial adjunct to Taylorism
- Precarious workers:
 - More exposed to high demand/low control
 - Have limited decision latitude
- Apparent task control vanishes when overriding economic pressures force workers to work harder & longer
- Their desperation undermines permanent workers' resistance to work intensification

Quinlan M, Mayhew C, Bohle P. The global expansion of precarious employment, work 63 disorganization, and consequences for occupational health: a review of recent research. International Journal of Health Services 2001;31(2):335-414.

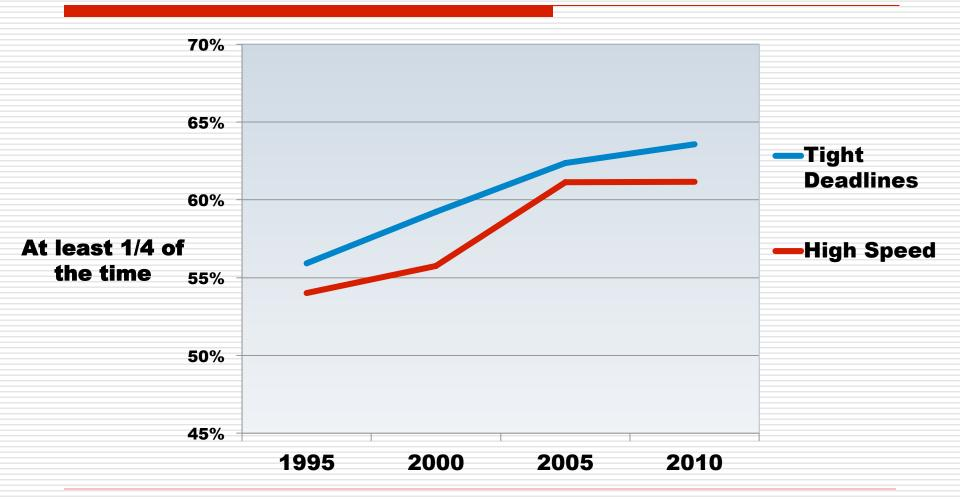
Precarious work means more job stress

European Union surveys (2000)



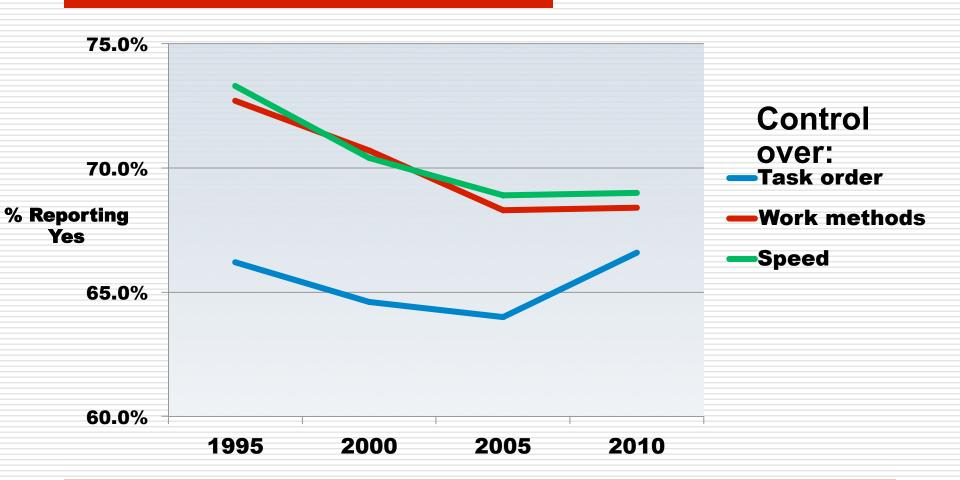
Paoli P, Merllié D. Third European Survey on Working Conditions. European Foundation for the Improvement of Living and Working Conditions, Dublin, Ireland, 2001.

Increase in work intensity, job demands European Union surveys, 1995-2010



3/5/2008 European Foundation for the Improvement of Living and Working Conditions 65 Fifth European Working Conditions Survey: Overview Report. Luxembourg: Publications Office of the European Union 2012 http://www.eurofound.europa.eu/surveys/smt/ewcs/results.htm

Decrease/leveling in Job Control (autonomy) European Union Surveys 1995-2010



European Foundation for the Improvement of Living and Working Conditions Fifth European Working Conditions Survey: Overview Report. Luxembourg: Publications Office of the European Union 2012 http://www.eurofound.europa.eu/surveys/smt/ewcs/results.htm

Workplace Psychosocial Factors

- 1. Long Work Hours
- 2. Shift work
- 3. TAV
- 4. Job Strain
- 5. ERI (effort reward imbalance)
- 6. Social Isolation
- 7. Low Social Support (from co-workers and supervisors)
- 8. Emotional Labor
- 9. Organizational Justice (fairness)
- 10.Bullying
- 11.Job insecurity (precarious labor)
- 12.Work family imbalance

PARTIII: RESEARCH AND POLICY DIRECTIONS

Need Better National Surveillance of Job Characteristics

- European working conditions surveys 1990-2010
- U.S. NIOSH quality of work life surveys 2002-2010
- Other countries/regions
- To determine impact of global recession & austerity policies!
- Need to overcome problems:
 - Work & health data not in same studies (in U.S.)
 - Recent data not publicized (in US)
 - Trends in job strain, ERI not provided!
 - Are they reaching undocumented immigrants, precarious workers, domestic workers, informal sector workers?
 - Expensive, not available in most developing regions/countries

Need Better National Surveillance of CVD Incidence, Mortality & Risk Factors by

Labor market indicators

- Precarious work
- Immigrant status
- Income inequality
- Organizational practices
- Occupation
 - Can be linked to job characteristics
- Education & income (SES)

More research needed on:

- □ To what extent do these factors lead to stressful jobs?
 - Age
 - Gender
 - Race/ethnicity
 - Immigration status
 - SES
- □ To what extent do they interact with job stressors?
 - stronger effect of job strain on BP in manual workers
- Taken collectively the key variables above reflect social inequality –> a major contributor to negative health
- To what extent are job stressors causes of occupational health inequalities, thru what mechanisms?

Globalization and work

- Globalization contributes to the changing nature of work in industrial and industrializing societies.
- New and changing working conditions impact the health of many working people.
 - E.g., 40,000 reportable occupational health injuries each day in China

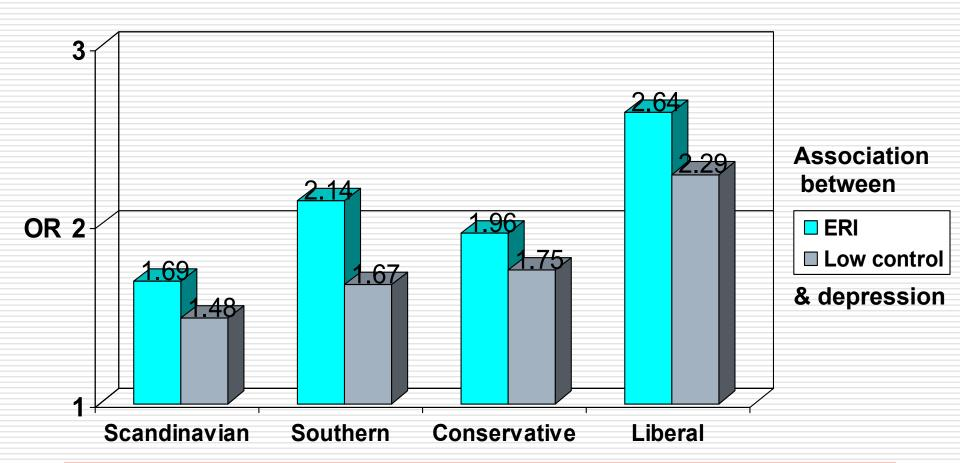
Research evidence

- Throughout the course we will examine data from industrialized countries relating working conditions to health outcomes.
- More data are available from western countries than developing nations (though U.S. data on work & health is less available than European data).
- Data are inadequate in all countries on the <u>health impact</u> of recent changes in work organization (downsizing, mergers, outsourcing, off-shoring, informal labor sectors).

More research needed on:

- National and regional differences in health & job characteristics
- \Box To what extent do national policies affect \rightarrow
 - Income Inequality
 - Precarious work
 - Labor protections
 - Unionization
 - Prevalence of job stressors
 - Differences in the strength of association between job characteristics & health (Dragano, 2011)

Association between job stressors & depression varies by type of government (5383 men, 4534 women, age 50-64, 12 European countries, 2004)



Dragano N, Siegrist J, Wahrendorf M. J Epidemiol Comm Health 2011;65:793-799.

More research needed on:

- Workers typically excluded from research studies (national datasets) in our field:
 - temporary/contingent workers
 - informal sector workers (domestic workers, sweatshops etc.)
 - immigrant & undocumented workers
 - workers in developing countries
- How to study? Community-based participatory action research and qualitative approaches?

The Global Occupational Health Network

GOHNET Special

Addressing psychosocial risks and work-related stress in countries in economic transition, in newly industrialized countries, and in developing countries

Dear Reader,

July 2007

This issue of GOHNET aims at raising awareness of psychosocial risks and work-related stress through a variety of articles which describe national situations and the state-of-the-art with respect to the impact/influence of these risks to mental and physical health. Contributions received cover five of the six WHO Regions.

This topic has either not or only scarcely been addressed in countries in economic transition, in newly industrialized countries, and in developing countries (afterwards referred to as: target countries). There is ample research from developed countries outlining the relationship between workers' health and consequences of work-related stress originating from psychosocial risks. However, we have little knowledge about assessment methodologies, risk management and interventions from the target countries. The lack of research in this field and that even though specific programmes or initiatives can be implemented at country level, little is done to address the problem.

World Health Organization

The WHO is working on several processes addressing the health of workers in an integrated and comprehensive manner. Firstly, the 60th WHO World

TABLE OF CONTENTS

Articles

WHO headquarters: Work-related stress and psychosocial risks: trends in developing and newly industrialized countries More research needed on systems of work organization

Lean production systems (including New Public Management)

Worker cooperatives (such as Mondragon)

 \rightarrow job characteristics, worker health

More Intervention Research Needed

To demonstrate

- Health benefits
- Processes for reducing job stressors
- Need for community-based participatory action research & qualitative research approaches

Participatory action research (PAR): Hotel room cleaners: San Francisco & Las Vegas

PAR: effective methodology to describe problems, apply systems view, uncover physical & psychosocial stress factors, improve work organization, measure results

Hotel room cleaners, San Francisco, 1998: union initiated partnership with Univ., defined priorities

Results presented to union-mgmt contract committee

■ 1999 contract: daily room quota from 15 → 14 or 13

2007 contract reached further improvements



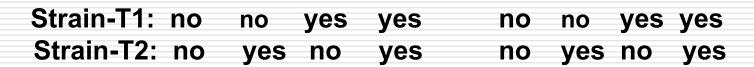
Lee PT, Krause N. The impact of a worker health study on working conditions. J Public Health Policy 2002;23:268-285. Creating Luxury, Enduring Pain. UNITE-HERE, April 2006; Casey M, Rosskam E. Organizing and collaborating to reduce hotel workers' injuries. In Schnall P et al (eds.) Unhealthy Work Baywood, 2009

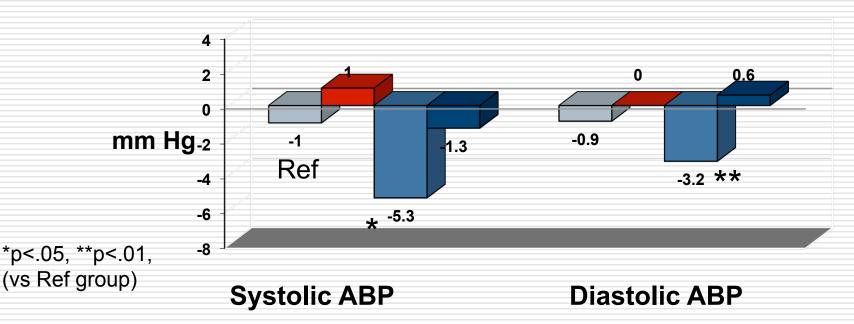
Some evidence for health benefits of increasing worker control/participation

- □ work re-organization → increased employee job control → improved mental health, sickness absence, performance (Bond & Bunce, 2001, UK)
- Image high employee participation → decreases in work demands, improved social support, decreases in stress levels (Eklof et al 2004, Sweden)
- □ a collaborative/participatory approach in the intervention → led to improved co-worker relations, job security (Lindstrom 2000, Finland)

LaMontagne AD, Keegel T, Louie AM, Ostry A, Landsbergis PA. A Systematic Review of the Job Stress Intervention Evaluation Literature: 1990—2005. *International Journal of Occupational and Environmental Health* 2007;13:268–280.

Leaving Job Strain Leads to Decrease in Work Ambulatory BP





N=195 men, controlling for age, race, body mass index, smoking, alcohol use, work site

Why Improve Work? Why Not the Medical Approach to CVD Risk Factors? Medication or Individual Behavior Change

CVD Epidemic is Global:

- Soon to be 3 billion with HTN or CVD
- 80% of burden of CVD in developing countries

Medical approach to CVD Epidemic is COSTLY:

- 1 in 6 U.S. health dollars spent on CVD
- U.S. health care costs for CVD: triple to \$818 billion by 2030
- U.S. spends only 3% of health care dollars on prevention

Why Improve Work? Why Not the Medical Approach to CVD Risk Factors?

A. Medical <u>management</u> of standard CVD risk factors means:

- Potentially medicating 100s of millions
- \$\$Costly (especially developing countries)
- Many side-effects and even deaths from medications
- → 40-50% of CVD risk due to BP among people with "normal" BP (120-140/80-90)

Why Improve Work? Why Not the Individual Behavior Change Approach to CVD Risk Factors?

- B. Feasibility of behavioral interventions on millions at risk globally?
- How effective are individual level interventions?
- How to include most at-risk populations those in informal sectors/developing countries?
- Profits people in the behavioral modification business

Tokyo Declaration: Emphasis on Prevention

on Work-Related Stress and Health. In Three Postindustrial Settings -The European Union, Japan and the United States as adopted at a "triangular" Conference at the Tokyo Medical University, Nov. 1998.

Implementation of ... prevention measures to reduce stress related illness and injury in the workplace and ... to bridge the gap between current knowledge and implementation of that knowledge at all levels international, national, regional, local and individual. The role of agencies such as NGO's, labor organizations and health services will be critical in facilitating the closing of these gaps.

NIOSH: TOTAL WORKER HEALTH™

Integrating: Health Protection (Occupational Health) & Health Promotion







http://www.cdc.gov/niosh/twh/

Conclusions

Epidemics of globalization increasing at dramatic pace

Working conditions deteriorating for many worldwide

European working conditions most likely better due to stronger unions & work laws, so cannot be generalized

Research is "behind the curve" in assessing effects of global economic changes on work processes (esp. outside of high income countries) contributing to the world epidemics

Beyond Job Strain? Need comprehensive studies of work stressors (ex: 15 different risk factors in COPSOQ)

Change needed at workplace level & government level to make work safe and improve economic security

Conclusions

- We know enough to justify implementing national standards for:
 - Surveillance of occupations & workplaces to identify elevated levels of hazardous work characteristics
 - Regulations & laws limiting psychosocial stressors at the workplace
 - Limiting the workday to 8 hours
 - Limiting the workweek to 40 hours
 - Minimum vacation time of 3-4 wks/yr
 - And much much more

UNHEALTHY WORK CAUSES, CONSEQUENCES, CURES

For further information

Unhealthy Work: Causes, Consequences, Cures http://www.baywood.com/books/ previewbook.asp? id=978-0-89503-335-2

Center for Social Epidemiology http://www.workhealth.org http://unhealthywork.org/

EDITORS Peter L. Schnall Marnie Dobson Ellen Rosskam

CRITICAL APPROACHES IN THE HEALTH SOCIAL SCIENCES SERIES SERIES EDITOR: RAY H. ELLING



BAYWOOD PUBLISHING COMPANY, INC. AMITYVILLE, NEW YORK

Healthy Work

Healthy work requires more than the absence of noxious workplace psychosocial stressors or shorter work weeks...

People need:

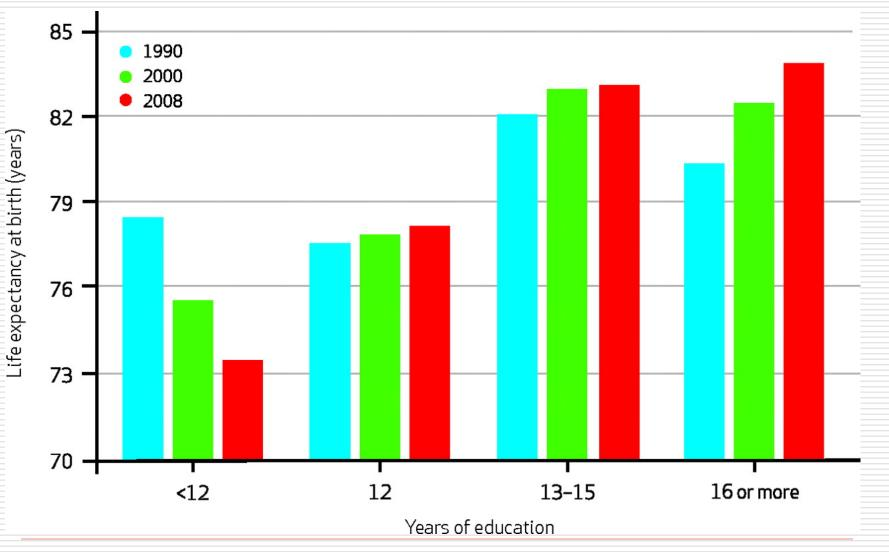
- to perceive their skills are being used on the job
- to have a say in how their job is done
- reasonable & fair work demands
- to be treated with respect and not as objects
- their interests & needs taken into account in decisionmaking

Global epidemics

The global epidemics we face in advanced industrialized countries as well as in those undergoing industrialization are considered to be the ordinary diseases of everyday life: e.g., hypertension, heart disease, stroke, diabetes and depression

In most parts of the world, these illnesses have replaced infectious diseases as the major causes of chronic illness and death.

Life Expectancy At Birth Declining for U.S. Females with less than High School Education, 1990–2008.



Olshansky S J et al. Health Aff 2012;31:1803-1813.

SOME CHANGES IN THE ORGANIZATION OF WORK IN MODERN TIMES

- With the development of industrial society, profound changes have occurred in the way in which work is organized during the past two hundred years.
- Craftwork was largely replaced by the industrial revolution.
- Skilled workers, who had exercised substantial control over their work processes, were replaced by lower -skilled labor in new machine-based production technologies (Karasek, 1990: pp19-20).

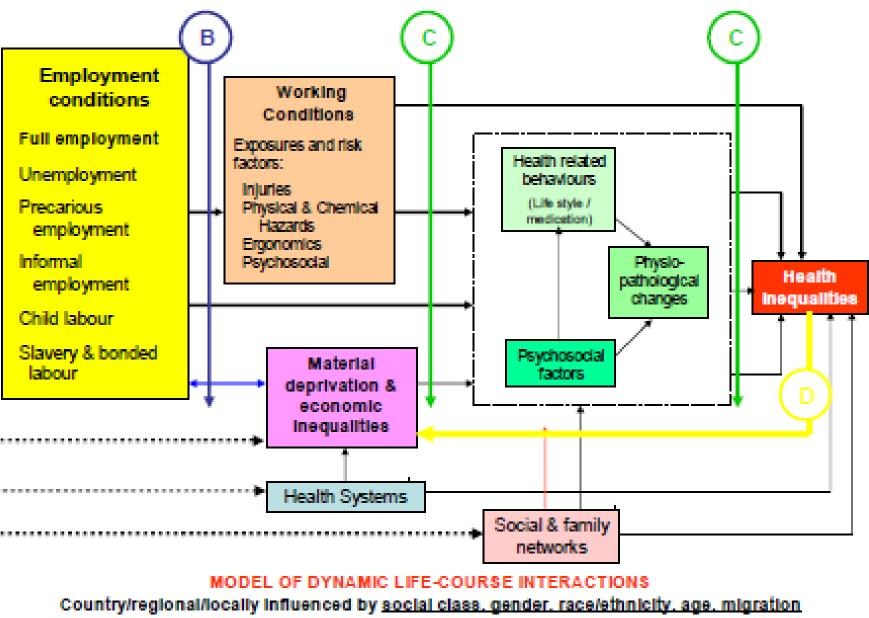
Schnall PL et al. Why the Workplace and Cardiovascular Disease. In: Schnall PL, Belkic KL, Landsbergis PA, Baker D. Eds. 94

The Workplace and Cardiovascular Disease. Occupational Medicine: State of the Art Reviews. 2000;15(1).

CHANGES IN THE ORGANIZATION OF WORK IN MODERN TIMES cont:

- In the 20th century, Taylorism reshaped the workplace with it's emphasis on narrow performance and efficiency using the technique of the assembly line, at the expense of employee collectivity and broader employee expertise and knowledge of the work process.
- Even lower-level white collar work, through office automation, has been shaped by the principles of the assembly line.
- More and more small businesses have been replaced by large centralized multinational organizations.

Micro - Theoretical framework of Employment Conditions and Health Inequalities



Benach J et al. International Journal of Health Services 2010;40(2):223-227.

Globalization and CVD

- Spread of CVD globally implicates globalization
- Globalization is a widely-used term with multiple definitions
- When used in an economic context, it refers to the reduction and removal of barriers between national borders in order to facilitate the flow of goods, capital, services and labor.
- Barriers remain to the flow of labor.
- Globalization is not a new phenomenon. It began centuries age (? When)

Hypertension as a disease of industrialized society

Hypertension as an epidemic seems likely to be of relatively recent historical origins

- Minimal hypertension disease burden among hunter-gatherers, nonmarket agricultural communities & other non-industrialized societies. (Waldron, 1982)
- Industrial society: hypertension socially patterned by class, race, ethnicity, urbanicity & gender.
- Evidence implicates the "unidentified" causes of essential hypertension as likely including ubiquitous exposures.
- Need to examine diet, lifestyle, work or community.
- Adequate explanatory risk factor needs to incorporate the abovementioned social patterning of the disease.

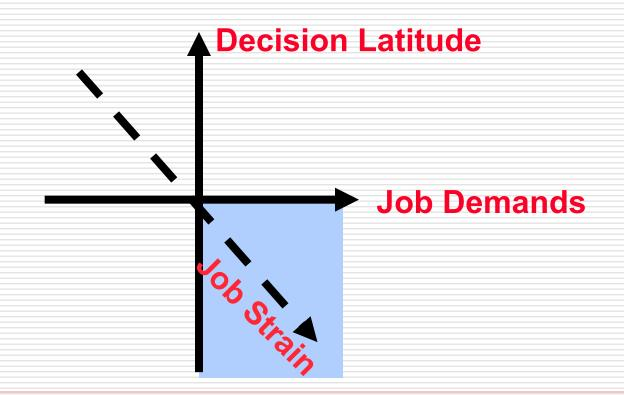
⁹⁸ Schnall PL et al. Why the Workplace and Cardiovascular Disease. In: Schnall PL, Belkic KL, Landsbergis PA, Baker D, Eds. The Workplace and Cardiovascular Disease. Occupational Medicine: State of the Art Reviews. 2000;15(1).

How do these work changes contribute to epidemics?

- These changes lead to longer hours, work intensification, more psychosocial stressors such as job strain, ERI, TAV, emotional labor, social isolation, inter alia.
- Exposure to chronic stress at work (& other environments) has cumulative impact & can lead to physical and mental illness.
- Ubiquitous appearance of stress shows it is a social process with social causes (e.g, stressors in the work environment).
- Focusing on individual responsibility for "stress" removes focus from systemic causes, creating challenges in finding/presenting a "common language" about the causes of stress across stakeholders (e.g. businesses, labor unions and academics).

Job Strain

HIGH psychological job demands and LOW job decision latitude



Karasek and Theorell – 1980

Work and blood pressure

- The work environment is where adults now spend majority of waking hours.
- Work activities increasingly characterized as demanding, constraining & in other ways highly stressful.
- Blood pressure (BP) is elevated during working hours.
- Performing demanding, constraining & otherwise mentally stressful activity provokes sharp rises in BP.
- Specific features of work are implicated as important causes of hypertension, as well as CVD., e.g. Job strain

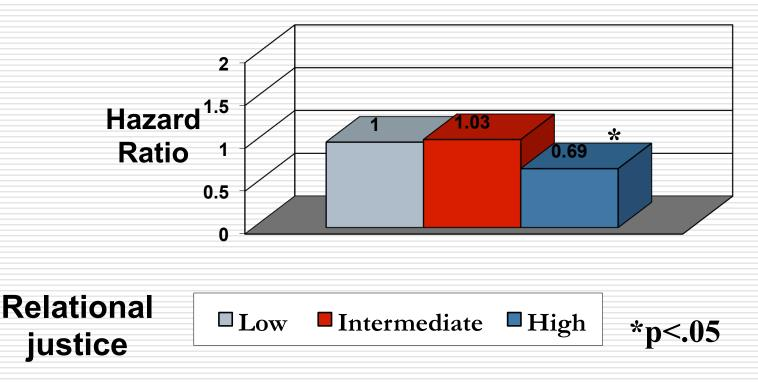
¹⁰¹ Schnall PL et al. Why the Workplace and Cardiovascular Disease. In: Schnall PL, Belkic KL, Landsbergis PA, Baker D, Eds. The Workplace and Cardiovascular Disease. Occupational Medicine: State of the Art Reviews. 2000;15(1).

Taylorism reshaped the workplace In the 20th century

- emphasis on narrow performance and efficiency using the technique of the assembly line
- at the expense of employee collectivity and broader employee expertise and knowledge of the work process.

Relational justice (fair treatment by supervisors) decreases risk of heart disease

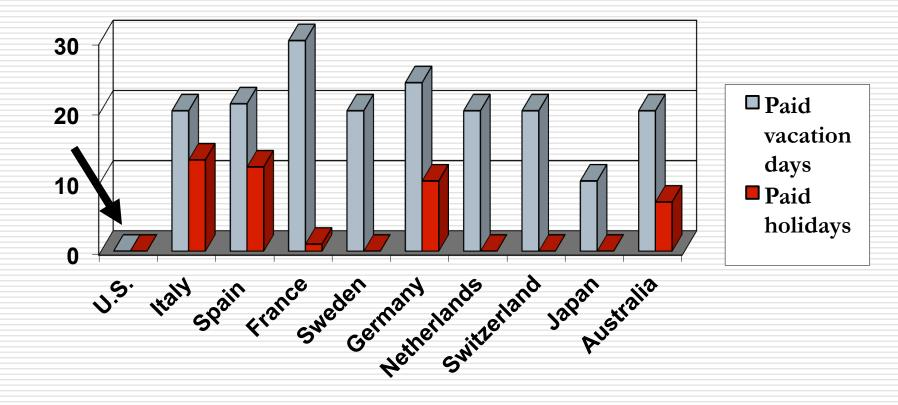
(Whitehall II study, 6,442 men, age 35-55, 8.7 yr follow-up)



Controlling for age, occupational status, BMI, cholesterol, smoking, hypertension, alcohol, physical activity, job strain, effort-reward imbalance

Kivimaki M, Ferrie J, Brunner E, Head J, Shipley M, Vahtera J, et al. Justice at work and reduced risk of coronary heart disease among employees: the Whitehall II Study. Archives of Internal Medicine. 2005;165:2245-51.

Legal minimum paid vacation days and holidays



Swedish Work Environment Act, 1977

(amended May 30, 1991, chapter 2, section 1)

The employee shall be given the opportunity of participating in the design of his/her own working situation

Technology, work organization & job content shall be designed in such a way that the employee is not subjected to physical or mental strains which can lead to illness or accidents

Ensure that work provides opportunities for:

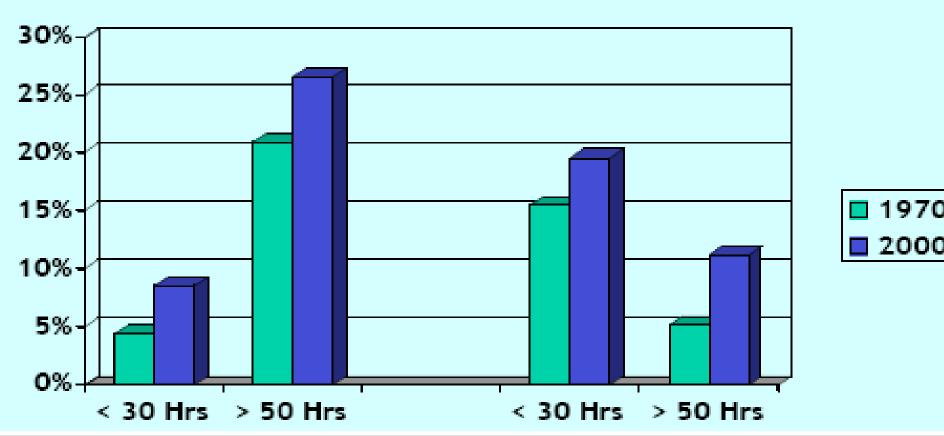
variety, social contact & co-operation

personal & professional development

Beyond "The Average Worker": Trends in Long and Short Workweeks 1970 and 1990, by Gender

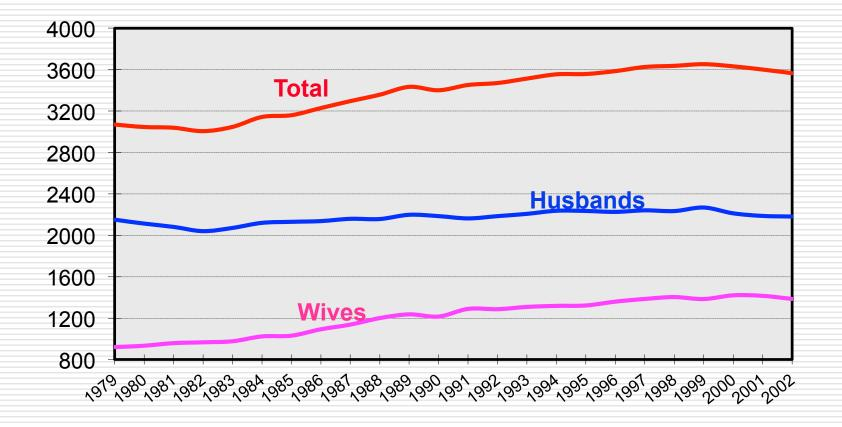
MEN

WOMEN



Jacobs JA, Gerson K. The Time Divide. Harvard University Press, 2004.

Increase in family hours worked/year, U.S. (middle-income husbands + wives with children, age 25-54)

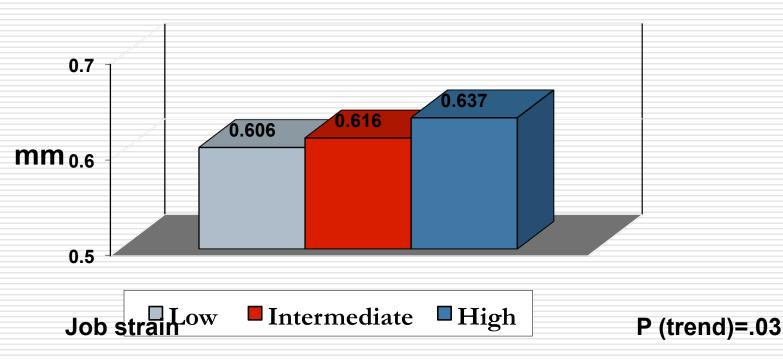


The State of Working America 2004-05, Figure 1T, Economic Policy Institute, Washington, DC

The New York City Work Site Blood Pressure (BP) Study

- At Weill Medical College, Cornell University-NY Hospital
- Began in 1985 as a case-control study
- 283 men initially enrolled at 8 large NYC work sites
- Funding became available (after studying 7 sites) to:
 - conduct a prospective study (evaluate Ss every 3-4 yrs)
 - enroll women
- Currently, 472 subjects enrolled at 10 sites (38% women)
 - maximum of 4 evaluations & 10 years of follow-up

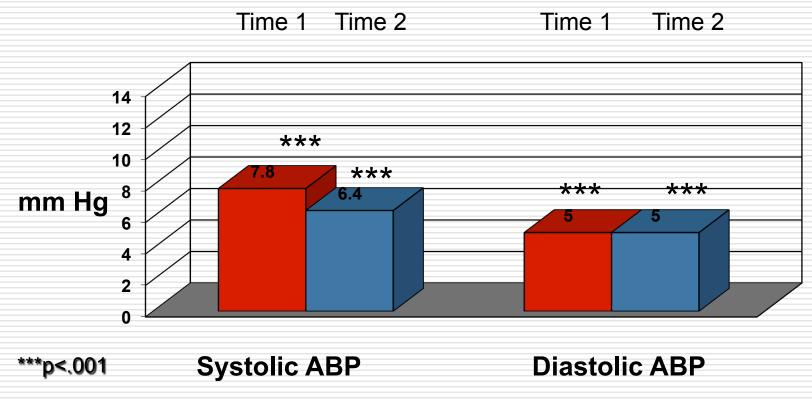
Job strain and carotid artery intima-media thickness (IMT), controlling for pre-employment risk factors, Finnish men, age 33-39



Controlling for age and risk factors assessed at age 12-18: BMI, HDL and LDL cholesterol, triglycerides, systolic BP, smoking, family history of CHD, parents occupational position

Kivimäki M, Hintsanen M, Keltikangas-Järvinen L, Elovainio M, Pulkki-Råback L, Vahtera J, Viikari JSA, Raitakari OT. Early risk factors, job strain, and atherosclerosis among men in their 30s: The Cardiovascular Risk in Young Finns Study. *American Journal of Public Health* 2007;97:450–452.

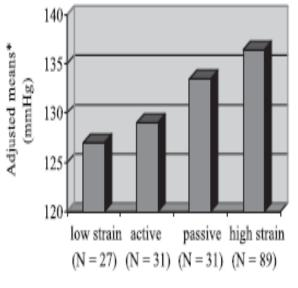
Job Strain associated with Work Ambulatory BP (n=195 New York City men)



controlling for age, education, body mass index, race, smoking, alcohol use, work site

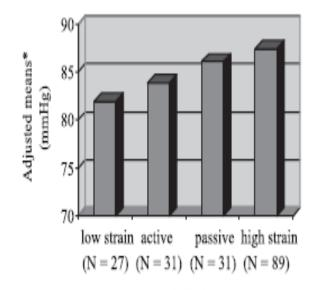
Job strain associated with Ambulatory BP

(n=178 Belgian workers)



Job Strain

Fig. 1. Adjusted association between quadrant groups of job strain and mean systolic blood pressure at work (mm Hg). "Adjusted for gender, age, body mass index, smoking, high physical demands of the job, high stress outside work, mean level of physical activity prior to blood pressure measurements, and occupation.



Job Strain

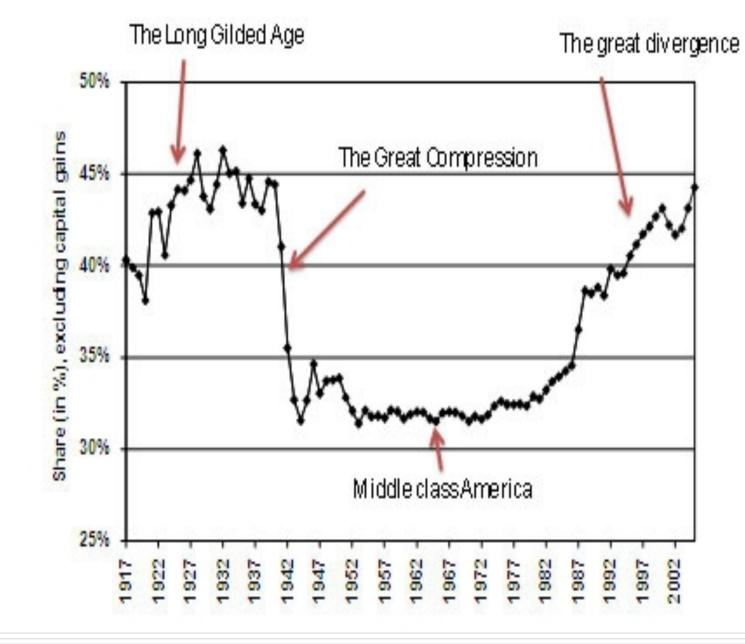
Fig. 2. Adjusted association between quadrant groups of job strain and mean diastolic blood pressure at work (mm Hg). *Adjusted for gender, age, body mass index, smoking, high physical demands of the job, high stress outside work, mean level of physical activity prior to blood pressure measurements, and occupation.

Clays et al. High Job Strain and Ambulatory Blood Pressure in Middle-Aged Men and Women 111 From the Belgian Job Stress Study. JOEM 49(4) April 2007.

Workplace risk factors for hypertension

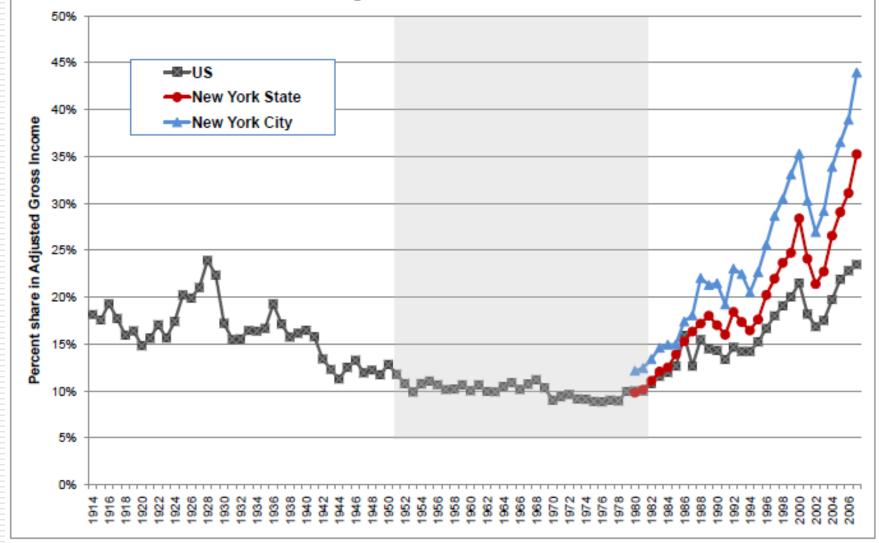
Direct effects

- BP is higher at work than home (on work day)
- BP is lower on non-workday
- Job strain (most widely studied) with Ambulatory BP
- Long work hours
- Effort-reward imbalance
 - Threat-avoidant vigilant work (professional drivers)
 - Shift work (mixed evidence)
- Noise, lead, arsenic (some evidence)
- Risk factors influenced by working conditions (mediation)
 - Work stressors \rightarrow smoking behavior, overweight, alcohol \rightarrow HTN
 - Low SES $\rightarrow \uparrow$ work stressors \rightarrow HTN
 - Interaction
 - low SES x work stressors \rightarrow HTN; gender, race, economic ¹¹²development



The share of total income held by the richest 10% of Americans (an indicator closely related to other measures of economic inequality). Paul Krugman, <u>The Conscience of a Liberal</u>, 2007.

During the heyday of America's middle class (1950-80), the wealthiest 1% had about 10% of total income. Now, it is back up to 23.5%. Concentration at the top is even more extreme in NYS and NYC.



Grow Together or Pull Further Apart? Income Concentration Trends in New York. A Fiscal Policy Institute Report, <u>www.fiscalpolicy.org</u>, December 13, 2010

Lean Manufacturing Comes to China:

A Case Study of Its Impact on Workplace Health and Safety



Organizational practices: Increased Flexibility

□ Numerical flexibility

- External: Staff reductions thru downsizing, short-term contracts, P/T work (precarious employment)
- Internal: Irregular hrs, mandatory overtime, 24/7 operations
- □ Structural flexibility
 - Teamwork, flatter hierarchies, teleworking
- □ Functional or task flexibility
 - Greater involvement/multiskilling for some
 - Job assignment/rotation based on employers' needs
 - Lean production (Japanese production management)
 Intensification of labor

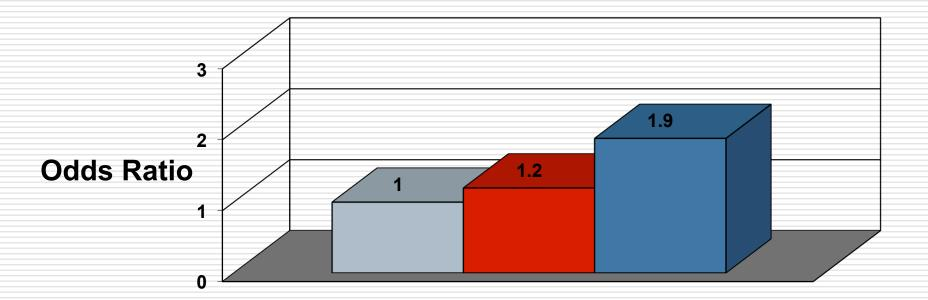
Kompier MAJ. *Scandinavian Journal of Work, Environment and Health* 2006;32(6, special issue):421-430.; 116 Holman D, Wall TD, Clegg C, Sparrow P, Howard A. *The Essentials of the New Workplace*. London: Wiley, 2005. Johnson JV. The Growing Imbalance. In Schnall P et al (eds) Unhealthy Work. Amityville, NY: Baywood (forthcoming). Precarious Employment has Adverse Impact on Work Community

- Temporary workers can be 'desperate to achieve targets that would secure future work or permanent employment'
- □ Often fulfill role of rate busters
- Undermine resistance of permanent workers to work intensification
- "precarious employment can act as a crucial adjunct to the introduction of Taylorist work practices"

Quinlan M, Mayhew C, Bohle P. The global expansion of precarious employment, work 117 disorganization, and consequences for occupational health: a review of recent research. International Journal of Health Services 2001;31(2):335-414.

Long work hours increase heart attack risk

(men, Fukuoka, Japan, 260 cases, 445 controls, 1996-1998)

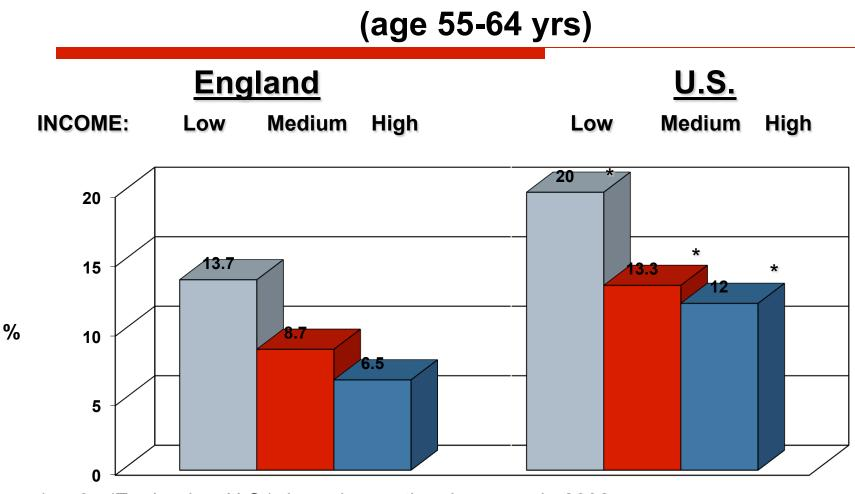


<u>Past week</u>: <41 hrs 41-60 hrs >60 hrs

Controlling for smoking, alcohol, overweight, hypertension, diabetes, hyperlipidemia, parental heart disease, job type, sedentary job

Liu Y, Tanaka H. Occupational and Environmental Medicine 2002;59:447-451.

Greater prevalence of heart disease in U.S. vs. Britain



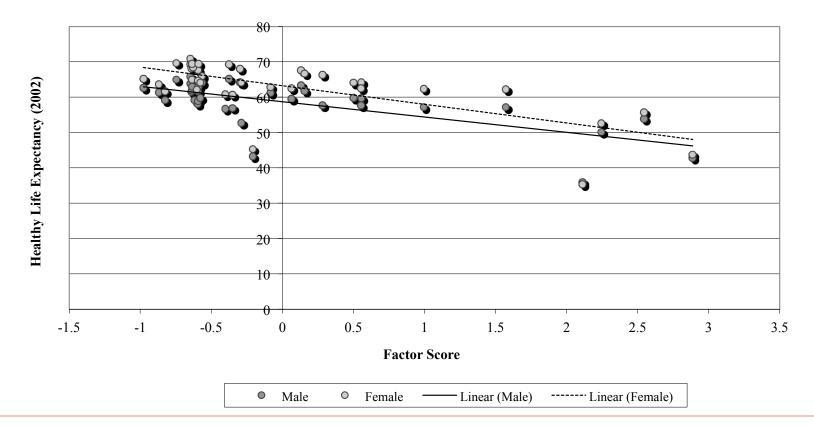
*p<.05 (England vs U.S.), based on national surveys in 2002

Banks J, Marmot M, Oldfield Z, Smith J. Disease and disadvantage in the United States and England. JAMA 2006;295(197): 2037-2045.

Lower healthy life expectancy if greater labor market inequality

(larger informal economy)

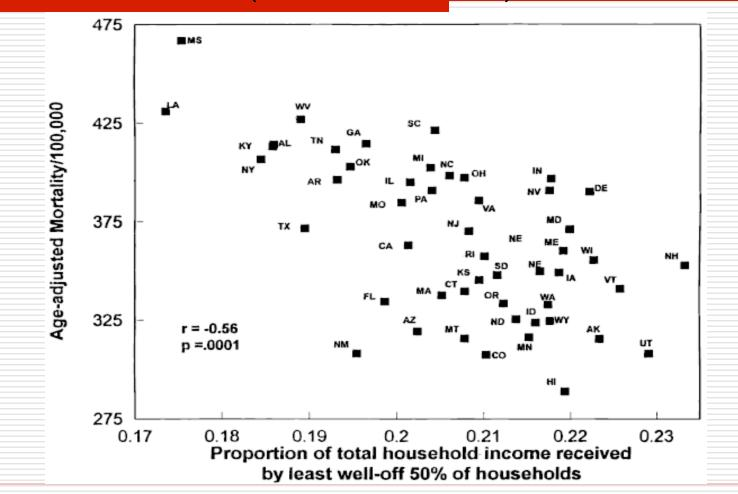
Low & middle income countries:



Benach J, Muntaner C, Santana V (coords). Employment, work, and health inequalities: A worldwide perspective. 120 Geneva: World Health Organization (forthcoming).

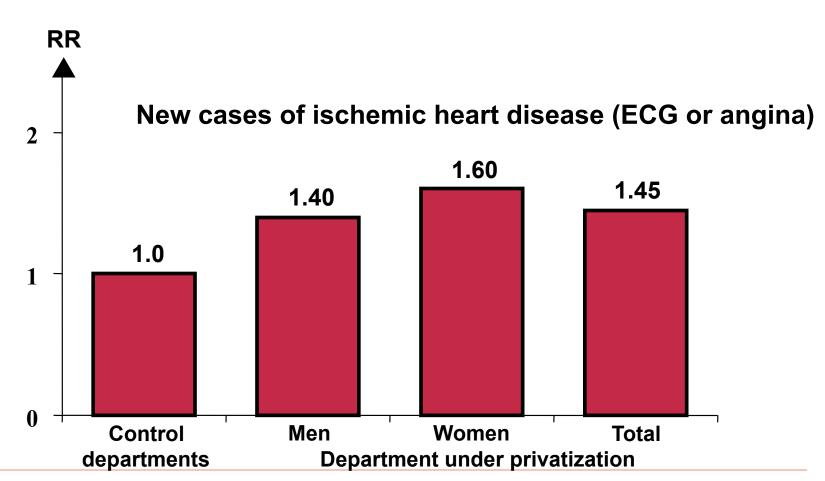
Higher cardiovascular death rates if higher income inequality

(U.S. states, 1990)



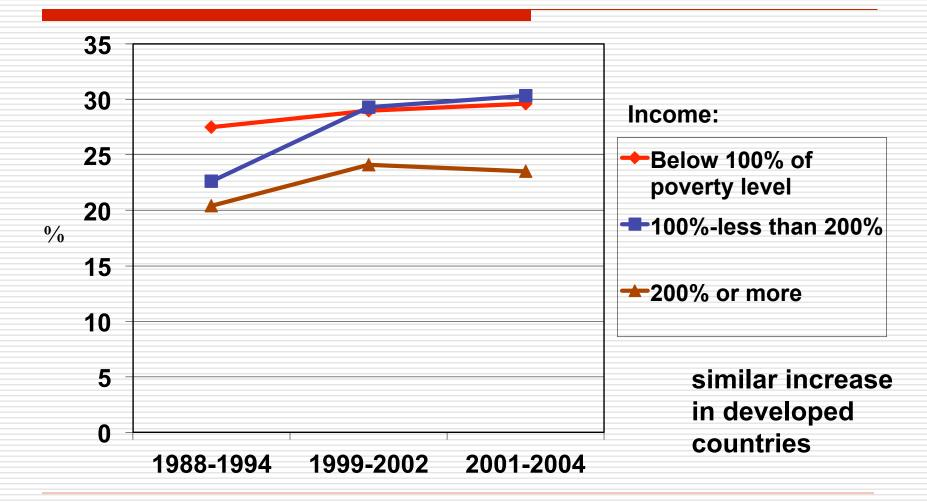
Kaplan GA, Lynch JW. Socioeconomic considerations in the primordial prevention of cardiovascular disease. Preventive Medicine 1999;29:S30–S35.

Increase in heart disease rates in British civil servants undergoing privatization (5 yr follow-up, n=8,354)



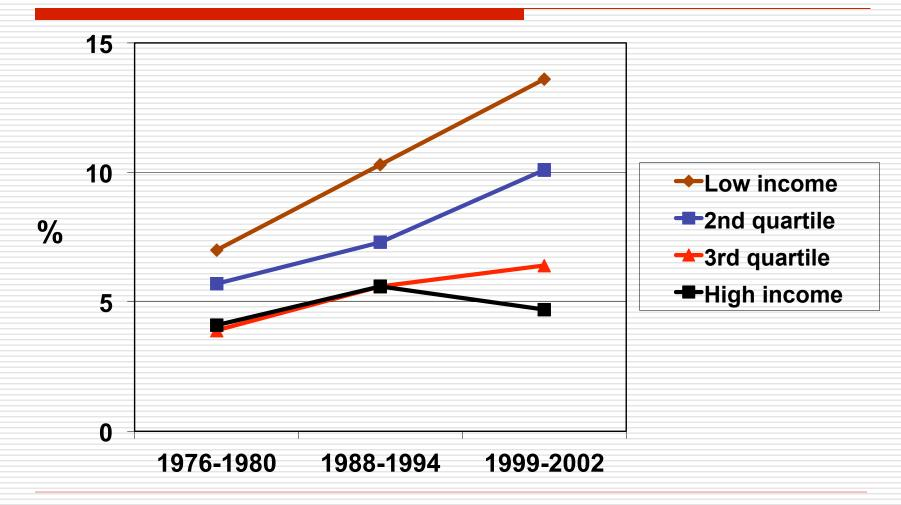
Ferrie et al. Am J Public Health 1998;88:1030-1036.

Increase in hypertension prevalence, U.S. age 20-74, ≥140/90 or HTN meds

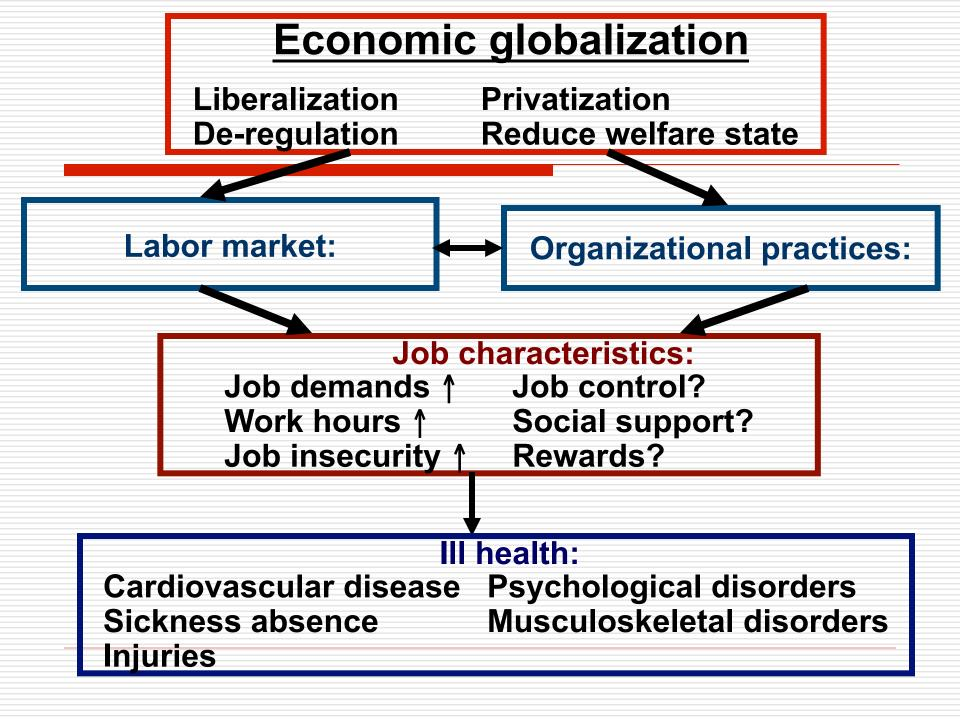


Based on average of blood pressure readings. In 2001–2004, 77% of participants had three blood pressure readings. 1 ational Center for Health Statistics. Health, United States, 2006. Hyattsville, MD: 2006

Increase in diabetes prevalence, U.S. age 25-74



Kanjilal et al. Archives of Internal Medicine 2006;166:2348-2355.



Why improve work?

Why don't we just manage standard CVD risk factors with medication?

What's wrong with behavioral interventions targeting standard risk factors?

Legislation & Regulation (Europe)

Scandinavian Work Environment Acts (1970s)

European Union directive (12 June 1989)

- Less monotonous work at predetermined pace to improve health
- European Council directive (1996)
 - Right to refuse >48 hrs/wk

European Commission Guidance on work-related stress (2000)

European labor-management (8 October 2004)

Framework agreement on work-related stress

Legislative efforts needed in US

- Legislation to reduce workplace stressors (as in Europe)
- Increased minimum wage, fair taxation
- □ Job protection & social benefits (e.g. pensions)
- Comprehensive, prevention-focused national health care
- Paid sick leave, family leave, vacation time
- □ Limits on legal hours of work per week
- Workers' compensation laws that recognize illnesses are related to work stressors
- Support for collective bargaining to improve work environment, including legal protection for joining unions

A question then is how different is global capitalism in various parts of the world and how this impacts on type of jobs?

And we may need to ask in addition "what jobs" are we referring to.

- Jobs in factories vs. White/pink collar jobs (clerical)
- Contingent work
- Immigrant labor
- Domestic labor
- All of the above suggests the disease burden for any given set of psychosocial factors will vary a great deal by group and location and perhaps a great deal from country to country depending on the makeup of the employed/unemployed workforce
- On the other hand, job strain has been validated against mental health and CVD outcomes for many occupations in many countries!!!!

Cumulative Job Strain Exposure (High Strain at 2 time points (HS-HS) and Ever Exposed vs. Never Exposed (NHS))

	Sample	Yrs between JS measures	Working SBP/DBP mmHg (Mean Differences - Exposed vs. Never Exposed)	
			Repeated Exposure (HS-HS)	Ever Exposed (HS-NHS, NHS-HS)
Schnall 1998	New York City: 8 employers	3	+11/+9	+2.4/+2
Fauvel 2003	France: Chemical Factory	5	-3/-1	+2/+4
Riese 2004	Netherlands: Nurses	1	+2.5/-1	0/-1

Landsbergis PA, Dobson M, Koutsouras G, Schnall P. Job strain and ambulatory blood pressure: a meta-analysis and systematic review. American Journal of Public Health 2013;103(3):e61-e71.

New Public Management (NPM): Lean production principles applied to public sector & to emotional labor

Many articles on NPM in employment relations, personnel, management, sociology journals

BUT, only 4 studies found on impact of NPM on job characteristics or on worker health!

Updates to 1999 lean production literature review

2012 review by Branmark & Håkansson

- included 12 unpublished Swedish studies, 1996-2010
- 9 showed mixed results, 2 showed mostly positive results
- lean \rightarrow increased stress, work pace, workload intensification
 - \rightarrow WMSD risk, if not accompanied by ergonomic program

context and implementation likely affect results:

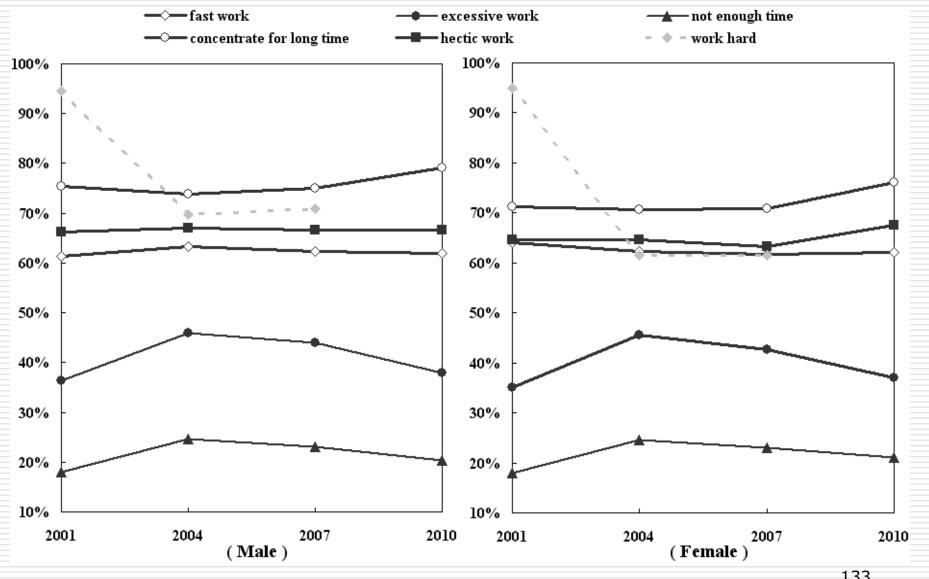
Sweden: socio-technical context, employee participation in implementation

Book by Sederblad & Abrahamsson (eds.), Lean i arbetslivet. Stockholm: Liber, 2013.

Experience of lean implementation in Scandinavia

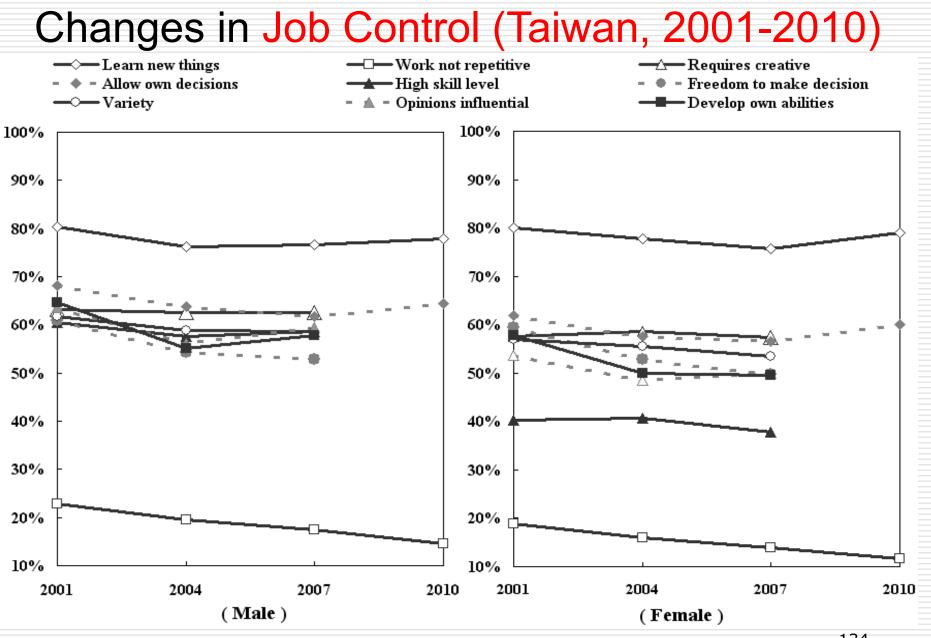
Brännmark M, Håkansson M. Lean production and work-related musculoskeletal disorders: overviews of international and Swedish studies. Work 2012;41:2321-2328.

Changes in Job Demands (Taiwan, 2001-2010)



Yawen Cheng, ScD, Institute of Health Policy and Management, National Taiwan University, Email: <u>ycheng@ntu.edu.tw</u> – Data from Taiwan national surveys, Council of Labor Affairs

133



Yawen Cheng, ScD, Institute of Health Policy and Management, National Taiwan University, Email: <u>ycheng@ntu.edu.tw</u> – Data from Taiwan national surveys, Council of Labor Affairs

134